

STATUTORY INSTRUMENTS.

S.I. No. 289 of 2021

ROAD TRAFFIC (NATIONAL CAR TEST) (AMENDMENT) REGULATIONS 2021

S.I. No. 289 of 2021

ROAD TRAFFIC (NATIONAL CAR TEST) (AMENDMENT) REGULATIONS 2021

- I, ÉAMON RYAN, Minister for Transport, in exercise of the powers conferred on me by section 18 of the Road Traffic Act 1961 (No. 24 of 1961) and section 2 of the Road Traffic Act 2006 (No. 23 of 2006) (as adapted by the Transport, Tourism and Sport (Alteration of Name of Department and Title of Minister) Order 2020 (S.I. No. 351 of 2020)), for the purpose of giving further effect to Directive 2014/45/EU of the European Parliament and of the Council of 3 April 2014¹ hereby make the following regulations:
- 1. (1) These Regulations may be cited as the Road Traffic (National Car Test) (Amendment) Regulations 2021.
 - (2) These Regulations come into operation on 21 June 2021.
- 2. The Road Traffic (National Car Test) Regulations 2017 (S.I. No. 415 of 2017) are amended -
 - (a) in Regulation 2(1) -
 - (i) by the substitution of the following definition for the definition of "advisory pass":
 - "'advisory pass' means, in relation to a test of a vehicle, that subject to Regulation 11, a test certificate may be issued despite the identification of a matter specified in column (2) of the table in Part 2 of Schedule 3 and that it is strongly recommended that the matter identified be addressed;",
 - (iii) by the insertion of the following definition after the definition of "retest":
 - "'scope of test' means the areas covered by the items referred to in column (1) of the table in Part 1 of Schedule 3, being:
 - (0) Identification of the vehicle;
 - (1) Braking equipment;
 - (2) Steering;
 - (3) Visibility;
 - (4) Lamps, Reflectors and Electrical Equipment;

-

¹ OJ No. L 127, 29.04.2014, p. 51.

- (5) Axles, wheels, tyres and suspension;
- (6) Chassis, Cab and Bodywork;
- (7) Other equipment: Safety restraints, Locks, Horn, Speedometer ESC;
- (8) Nuisance;",
- (b) in Regulation 3(3), by the substitution of "showing, in respect of the items specified in column (1) of the table in Part 1 of Schedule 3 applicable at the time of the voluntary test and tested in respect of the vehicle, that none of the matters specified in column (3) opposite the item concerned are identified at the level of severity indicated in column (4) opposite the matter concerned" for "showing that all the items specified in Schedule 3 applicable at the time of the voluntary test and tested in respect of the vehicle are satisfactory",
- (c) in Regulation 7 -
 - (i) by the substitution of the following paragraph for paragraph (5):
 - "(5) Subject to paragraph (10), in carrying out a test on a vehicle the items to be tested are -
 - (a) those specified in column (1) of the table in Part 1 of Schedule 3 using the methods specified in column (2) opposite the mention of the item concerned, and
 - (b) those specified in column (1) of the table in Part 2 of Schedule 3.",
 - (ii) in paragraph (7) -
 - (I) in subparagraph (c), by the substitution of "environment;" for "environment.", and
 - (II) by the insertion of the following subparagraph after subparagraph (c):
 - "(d) advisory pass matters.",
 - (iii) in paragraph (8) -
 - (I) in subparagraph (a), by the substitution of "and" for "or", and
 - (II) by the substitution of the following subparagraph for subparagraph (b):
 - "(b) Where, in respect of the matters specified in column (3) of the table in Part 1 of Schedule 3, the tester or issuing authority is of the opinion that the combined effect of more than one deficiency identified within the same inspection area of the scope of test is such that a higher risk to road safety arises than is the case from

the individual effect of each of the deficiencies identified, then the tester or issuing authority may take account of that in determining the appropriate categorisation.", and

- (iv) in paragraph (10), by the substitution of "notwithstanding that it is not a matter specified in column (3) of Part 1 of Schedule 3" for "notwithstanding that it is not specified as a reason for refusal mentioned in Schedule 3".
- (d) in Regulation 9(6)(c), by the substitution of "the identification of one or more of the matters specified in column (3) of the table in Part 1 of Schedule 3 at the level of severity indicated in column (4) opposite the matter concerned" for "that the items listed in Schedule 3 are no longer satisfactory",
- (e) in Regulation 11 -
 - (i) in paragraph (1), by the substitution of the following for subparagraph (a):
 - "(a) none of the matters specified in column (3) of the table in Part 1 of Schedule 3 are identified at the level of severity indicated in column (4) opposite the matter concerned; and", and
 - (ii) in paragraph (3) by the substitution of the following for subparagraph (a):
 - "(a) the test report relating to the vehicle identifies one or more of the matters specified in column (3) of the table in Part 1 of Schedule 3 at the level of severity indicated in column (4) opposite the matter concerned,",
- (f) in Schedule 1 -
 - (i) by the substitution of "It is hereby certified that the vehicle described in this Certificate was tested on the date below in accordance with the Road Traffic (National Car Test) Regulations 2017 (S.I. No. 415 of 2017) and was found to comply therewith" for "It is hereby certified that the vehicle described in this Certificate was tested on the date below in accordance with the Road Traffic (National Car Test) Regulations 2014 (S.I. No. 322 of 2014) and any regulations made thereunder and was found to comply therewith.", and
 - (ii) by the substitution of "Deimhnítear leis seo gur dearnadh an fheithicil atá tuairiscithe sa Deimhniú seo a thástáil ar an dáta thíos de réir na Rialachán um Thrácht ar Bhóithre (An Trialacháin Náisiúnta Ghluaisteán) 2017 (I.R. Uimh. 415 de 2017) agus gur cinnedh gur chomhlíon sí iad." for "Deimhnítear leis seo gur dearnadh an fheithicil atá tuairiscithe sa Deimhniú seo a thástáil ar an 15hoi thíos de réir na Rialachán um Thrácht ar Bhóithre (An Trialacháin Náisiúnta

Ghluaisteán) 2014 (I.R. Uimh. 322 de 2014) agus Rialachán um Thástáil Feithiclí ar bith a rinneadh faoin gcéanna agus gur cinnedh gur chomhlíon sí iad.",

(g) by the substitution of the following for Schedule 2:

Part 1

				NC	T	Report					
											Petrol
	А	Retest m	ust be	completed	by	If not then a full t	est will be require	ed.			
					Re	test Fee					
			F	Please visit v	www	.ncts.ie to book onli	ne				
				Vehicle	e/O	wner Details			Test Started Or	1	
Owner:											
								Odometer:		Date	
Registration:											
								Item	Modification Report		Date
VIN:									Кероп		
Manufacturer:			OBD	Odometer				OBD VIN			
Model:											
				Те	st I	Readings					
Sideslip/Alignment test								Failing Lim	its		Result
Front Axle	m/Kı	m						Outside +/-14	(m/Km)		
								•			
Rear Axle	m/Kı	m						Outside +/-18	(m/Km)		
Suspension	Nearside	Offside	е	Imbaland	ce			Failing Lim	its		Result
Front Axle	Mm		Mm		%			Imbalance abo	ove 30%		

Rear Axle	Mm	Mm	%			Imbalance above 30%	
Brake	Brake Effor	t	Ovality		Imbalance	Failing Limits	Result
	Nearside	Offside	Nearside	Offside		Ovality above 90%	
Front Axle	kN	kN	%	%	%	Front Imbalance above 30%	
Rear Axle	kN	kN	%	%	%	Rear Imbalance above 30%	
						Real IIIIDalatice above 50%	
						Limits depend on Year of Manufactu	r
Brake Performance	%						
						Performance less than 58%	
Car weight	Kg					Performance less than 55%	
Car weigni	Ng	Π	Τ			I	
Parking Brake	kN	kN			%	Imbalance above 50%	
Parking Brake Performance	%					Performance less than 16%	
Exhaust Emissions						Failing Limits	Result
						Limits depend on Year of Manufacture	
			Engine/Oil Ten	nperature C			
Low Idle			CO vol%			Above %	
(rpm)			HC ppm			Above ppm	
High Idle			Lambda:			Not between 0.97 and 1.03	
(rpm)		T	CO vol%			Above %	
			HC ppm			Above ppm	
Lights	Nearside	Offside					Result
Dip Beam					I		
Full Beam	N/A	N/A					

Fog Light	N/A	N/A					
Aux.Light	N/A	N/A					
Visual Defects							
Item		Description	Reason	Location			
			OBD Faults				
Item		OBD Code	Description	Location			

Part 2

				NC ⁻	T	Report					
											Petrol
	А	Retest m	ust be	completed	by	If not then a full t	est will be require	ed.			
					Re	test Fee					
			F	Please visit v	vww	.ncts.ie to book onlin	ne				
				Vehicle	e/O	wner Details			Test Started Or	1	
Owner:											
								Odometer:		Date	
Registration:											
								Item	Modification		Date
VIN:								item	Report		Date
Manufacturer:		-	OBD	Odometer				OBD VIN			
Model:											
				Te	st l	Readings					
Sideslip/Alignment test								Failing Lim	ite		Result
Oldeshp/Allgrillent test	Г				1			Talling Lilli			Nesun
Front Aulo	no // C	_						Outoido 1/44	(m/l/m)		
Front Axle	m/Kı	m						Outside +/-14	(m/km)		
								Outside +/-18	(m/Km)		
Rear Axle	m/Kı	m						Outside +/- To	(III/KIII)		
Over a series	No			Landa 1				F-115	·		D "
Suspension	Nearside	Offside		Imbaland				Failing Lim			Result
Front Axle	Mm		Mm		%			Imbalance abo	ove 30%		

Rear Axle	Mm	Mm	%			Imbalance above 30%	
Brake	Brake Effort	t .	Ovality		Imbalance	Failing Limits	Result
	Nearside	Offside	Nearside	Offside		Ovality above 90%	
Front Axle	kN	kN	%	%	%	Front Imbalance above 30%	
Rear Axle	kN	kN	%	%	%	Rear Imbalance above 30%	
Brake Performance	%					Limits depend on Year of Manufactu	,
						Performance less than 58% Performance less than 55%	
Car weight	Kg						
Parking Brake	kN	kN			%	Imbalance above 50%	
Parking Brake Performance	%					Performance less than 16%	
Exhaust Emissions						Failing Limits	Result
						Limits depend on Year of Manufacture	
			Engine/Oil Ter	nperature C			
Low Idle			CO vol%			Above %	
(rpm)			HC ppm			Above ppm	
High Idle			Lambda:			Not between 0.97 and 1.03	
(rpm)			CO vol%			Above %	
			HC ppm			Above ppm	
Lights	Nearside	Offside					Result
Dip Beam					•		

Full Beam	N/A	N/A							
Fog Light	N/A	N/A							
Aux.Light	N/A	N/A							
Visual Defects									
Item		Description	Reason	Location					
			OBD Faults						
Item		OBD Code	Description	Location					

(h) by the deletion of Schedule 3 in both places where it occurs and the substitution of the following:

"Schedule 3

Part 1

Items to be tested and reasons for refusal of a test certificate.

(1)	(2)	(3)		(4)		
Item	Method	Reasons for refusal of a test certificate	Assessment			
			Minor	Major	Dangerous	
0. IDENTIFICATION OF TH	E VEHICLE	•	1	1		

[&]quot;, and

0.1. Registration Plates	Visual Inspection.	(a). One or both plates missing, so		X	
		1			
	Dimensions and format are set	insecure that they are likely to fall			
	down in S.I No. 318 of 1992.	off.			
		(b). Numbers or letters missing,		X	
		illegible or wrong size.			
		(c). Numbers, letter or background		X	
		of incorrect colour.			
		(d). Marks, other than those		X	
		prescribed, on the plate within the			
		boundary.			
		(e). Not in accordance with vehicle		X	
		documents or records.			
		(f). Number plate damaged,		X	
		obstructed, faded, dirty,			
		delaminated, deteriorated or			
		obscured so that it is likely to be			
		misread or is not easily legible.			
0.2 VIN (Chassis Number)	Visual Inspection	(a). Missing or not legible on		X	
		chassis/frame.			
		(b). Incomplete, illegible, obviously		X	
		falsified, or does not match the			
		vehicle documents/NCTS data.			
		(c). Illegible vehicle documents or	X		
		clerical inaccuracies.			
0.5: Modifications ² Report	Visual inspection.	(a). Not presented or incomplete.		X	
(where required) as set out in					
Schedule 4		(b). Not in the acceptable format as		X	
		per current			
		tester manual.			
		(c). Does not correspondwith		X	
		modifications ² identified by tester.			
		(d). Not acceptable (e.g., report		X	
		includes an expirydate).			

	(e). Modification ² report required.	X	
	(f). Letter from manufacturer/authoriseddistributor not presentedwhere required.	X	
	(g). Modifications ² report required for repairs carriedout.	X	

Item	Method	Reasons for refusal	Assessment o	f deficiencies	3
			Minor	Major	Dangerous
1. BRAKING EQUIPMENT					
1.1: Mechanical condition and	operation				
1.1.1. Service brakepedal/hand lever	components while the braking	(a). Pivot too tight so its functionality is affected.		X	
pivot	system is operated. Note: Vehicles with power-	(b). Excessive wear or play in		X	
	assisted braking systems should be inspected with the engine switched off.	mounting/bush.			
1.1.2: Pedal / hand lever condition and travel of the brake operating device	Visual inspection of the components while the braking system is operated.	(a). Pedal travel is excessive, obstructed, or insufficient reserve travel.		X	
•	Note: Vehicles with power-	(b). Service brake anti-slipprovision is missing, loose, worn to the extent that it is no longer		X	
	switched off.	effective.			
		(c). Brake control notreleasing correctly.		X	
		(d). Mounting is insecure, badly corroded or worn tothe extent that the pedal can be moved from side to		X	
		side. (e). In hydraulic systems,the pedal tends to creep down, or is felt to be		X	
		spongy when held depressed.			
		(f). In systems assisted byvacuum from engine, withpedal depressed and the engine started, no dip is		X	
		felt in brake pedal.			
		(g). Travel in the brake pedal indicates air in the brake system or brakes are		X	
		in need of adjustment.			
1.1.4: Low pressure warning gauge or indicator (where fitted)	Functional check	(a). Malfunctioning ordefective gauge or indicator.	X		
		(b). Low pressure warninggauge or indicator cannot be seen/ heard when air/vacuum is depleted.		X	
I.1.6: Parking brake activator ever control, parking brake ratchet, electronic parking brake	Visual inspection of the components while the braking system is operated.	(a). Ratchet and pawl mechanism (where fitted)is missing, insecure, damaged, or sticking, not		X	
		holding correctly.			

(b).	. Wear at lever pivot orin ratchet	X	
mec	chanism.		

Item	Method	Reasons for refusal	Assessment o	of deficiencies	
			Minor	Major	Dangerous
		(c). Excessive wear at lever pivot or		X	
		in ratchetmechanism.			
		(d). Knocking the top or sides of the		X	
		lever releases			
		the brake.			
		(e). Excessive movement of lever		X	
		indicating incorrect adjustment or			
		movement is obstructed.			
		(f). Electronic park brakeactivator		X	
		missing, damaged or inoperative.			
		(g). Malfunction indicatorlight not		X	
		working, not going through the			
		correct sequence or indicates any			
		kind of failure of the			
		system.			
		(h). Lever/lever mountingis		X	
		missing, fractured, badly worn, or			
		corroded, insecure or mounting			
		unsatisfactory.			
1.1.7: Braking valves (foot	Visual inspection of the	(a). Valve damaged orexcessive air		X	
valves, unloaders, governors)	components while the braking	leak.			
	system is operated.	(b). Valve damaged or			X
		excessive air leak that its			
		functionality is affected.			
		(c). Excessive oil	X		
		discharge fromcompressor.			
		(d). Valve insecure or inadequately		X	
		mounted.			

I	(e). Hydraulic fluiddischarge or		X	
	(c). Hydraune Huiddischarge of		Α	
	leak.			
	(f). Excessive hydraulic fluid			X
	discharge or leak(s)that its			
	functionality is			
	affected.			
1.1.9: Energy storage reservoir Visual inspection.	(a). Tank slightly damagedor	X		
pressure tank	slightly corroded.			
	(b). Tank excessively		X	
	damaged, corroded orleaking.			
	(c). Drain device operationaffected.	X		
	(d). Drain deviceinoperative.		X	
	(e). Tank insecure or inadequately		X	
	mounted.			

Item	Method	Reasons for refusal	Assessment of deficiencies		
			Minor	Major	Dangerous
1.1.10: Brake servo units,	Visual inspection of the	(a). Servo/valve(s) is insecure or		X	
valves, master cylinder,	components while the braking	defective, damaged, or badly			
(hydraulic systems)	system is operated, if possible.	corroded, leaking, brake			
		performance not impaired.			
		(b). Servo is non-operative, brake			X
		performance impaired.			
		(c). Master cylinder/reservoirs		X	
		defective but brake			
		performance not impaired.			
		(d). Master cylinder/reservoirs			X
		defective and non- operative or			
		leaking brake			
		performance impaired.			
		(e). Brake master		X	
		cylinder/reservoirs are insecurely			
		mounted or mounting panel is			
		crackedbut brake performance not			
		impaired.			
		(f). Master cylinder/reservoirs			X
		defective and nonoperative or			
		leaking,brake performance			
		impaired.			
		(g). Insufficient brake fluid below	X		
		MIN mark(less than half full or is			
		below manufacturer's			
		"minimum" level).			
		(h). Brake fluid		X	
		significantly below MINmark.			
		(i). No brake fluid visible.			X

İ	1		1	1	ı
		(j). Reservoir cap is leaking or cap	X		
	ı	missing.			
		(k). Brake fluid warninglight	X		
	i	illuminated or			
		1.6.			
	(defective.			
		(l). Incorrect functioning	X		
	(of brake fluid levelwarning device.			
		(m). Any obviously unsaferepair or		X	
		(iii). Any obviously unsaferepair of		Λ	
	ı	modification ² to brake master			
	į	cylinder/ servo/valves/connections.			
		(n). Master cylinder insecure and			X
	l	brake performance impaired.			

Item	Method	Reasons for refusal of a test	Assessment of deficiencies		
		certificate			
			Minor	Major	Dangerous
					a g
1.1.11: Rigid brake pipes	Visual inspection of the	(a). Imminent risk of failure or			X
	components while the braking	fracture.			
	system is operated, if possible.	(b). Leaks are present in pipesor			X
		connections.			
		(c). Are perished, kinked, damaged,		X	
		or rusted to the extentthat the pipe is			
		pitted.			
		(d). Are unsatisfactorily mounted		X	
		(or misplaced) withthe possibility of			
		failing.			
		(e). A pipe is fouling movingparts.		X	
		(f). Inadequate repairs have been		X	
		carried out to pipes or unsuitable			
		fittings are present ² .			
		(g). Pipes damaged or excessively			X
		corroded thatbraking performance is			
		affected.			
		anected.			
1.1.12: Flexible brake hoses	Visual inspection of the	(a). Imminent risk of failure or			X
	components while the braking	fracture.			
	system is operated, if possible.	(b). Hoses perished, porous, kinked,		X	
		twisted, too short or excessively		A	
		damaged or chafed.			
		damaged of chared.			
		(c). Leaks are present in hosesor			X
		connections.			
		(d). A hose is bulging under		X	
		pressure.		A	
		pressure.			
		(e). A hose is bulging underpressure			X
		(Cord impaired).			

1	I	ko 11	1	77	
		(f). Hoses are unsatisfactorily		X	
		mounted (or misplaced) with the			
		possibility of failing.			
		(g). A hose is fouling movingparts.		X	
		(h). Inadequate repairs have been		X	
		carried out to pipes or hoses or			
		unsuitable fittings are			
		present.			
1.1.13: Brake linings andpads	Visual inspection.	(a). Lining or pad excessively		X	
		worn/warning light illuminated			
		(minimum mark reached).			
		(b). Lining or pad excessivelyworn			X
		(minimum mark not visible).			

Item	Method	Reasons for refusal	Assessment of deficiencies		
			Minor	Major	Dangerous
		(c). Lining or pad contaminated(oil,		X	
		grease etc.).			
					V
		(d). Lining or pad contaminatedthat			X
		braking performance is affected.			
		(e). Lining or pad missing or			X
		wrongly mounted.			
		(f). Linings or pads areincorrectly		X	
		adjusted.			
1.1.14: Brake drums, brake	Visual inspection.	(a). Drum or disc worn.		X	
discs					
		(b). Drum or disc, excessively			X
		worn, scored, cracked, insecureor so			
		fractured that failure is imminent.			
		(c). A drum / disc is contaminated		X	
		(oil, grease, etc.).			
		(d). A drum / disc is contaminated			X
		that brakingperformance is affected.			
		(e). Drum, disc, or back plate			X
		missing.			
		(f). Back plate loose,damaged or		X	
		insecure.			
		(g). Dirt shield / dust coverloose or		X	
		insecure.			
		(h). Insufficient contact between		X	
		brake pad and brake			
		disc.			
1.1.15: Brake cables, rods,	Visual inspection of the	(a). A brake rod / lever / cable /		X	
levers, linkages	components while the braking	linkage / pivot is missing, damaged,			
	system is operated, if possible.	cracked, corroded, knotted, seized,			
		obstructed, or worn.			
		1			

(b). A brake rod / lever / cable /		X
linkage / pivot is missing, damaged,		
cracked, corroded, knotted, seized,		
obstructed, or worn that braking		
performanceis affected.		
(c). Cable, rod or joint insecure.	X	
(d). Cable guide defective.	X	

Item	Method	Reasons for refusal	Assessment of deficiencies		
			Minor	Major	Dangerous
		(e). Restriction to free movement of		X	
		the brakingsystem.			
		(f). Abnormal movement of the		X	
		levers/linkage indicating			
		maladjustment or excessive			
		wear.			
		(g). A brake rod / lever / cable /		X	
		linkage / pivot is incorrectly fitted.			
		(h). A bracket, mounting bolt,split		X	
		pin or other retaining device is			
		missing, loose or			
		worn.			
		(i). Any obviously unsafe repairor		X	
		modification ² .			
1.1.16: Brake actuators	Visual inspection of the	(a). An actuator/lever is damaged,		X	
(including spring brakes /	components while the braking	cracked insecure, inadequately			
callipers / hydraulic cylinders)	system is operated, if possible.	mounted or is inneed of adjustment.			
		(b). An actuator/lever is damaged,			X
		cracked insecure, inadequately			
		mounted or is in need of adjustment			
		that brakingperformance is affected.			
		(c). Actuator leaking.		X	
		(d). Actuator leaking that			X
		braking performance isaffected.			
		(e). Sluggish in operation/restricted		X	
		or seized.			
		(f). Actuator excessivelycorroded.		X	
		(g). Actuator likely to crack.			X

	(h). Different sized actuatorsfitted to	X	
	the same axle.		
	(i). Insufficient or excessive travel	X	
	of operating piston or diaphragm		
	mechanism.		
	(j). Braking performance affected		X
	(lack of reserve movement).		
	(k). Dust cover missing or	X	
	excessively damaged.		

Item	Method	Reasons for refusal	Assessment o	of deficiencies	
			Minor	Major	Dangerous
		(l). Any obviously unsafe repairor modification ² .		X	
1.1.17: Load sensing valve	Visual inspection of the	(a). Defective linkage.		X	
	components while the braking system is operated, if possible.	(b). Valve seized or inoperative (ABS/EBS functioning).		X	
		(c). Valve seized or inoperative.			X
		(d). Valve missing or bypassed(if required).			X
		(e). A valve insecurely mounted, leaking, or defective.		X	
		(f). The load sensing or brake proportioning valves are damaged, inoperative, obviously incorrectly adjustedor a linkage is sticking.		X	
1.1.18: Slack adjusters and	Visual inspection.	(a). Adjuster damaged, seized or		X	
indicators		having abnormal movement, excessive wear, or incorrect adjustment.			
		(b). Adjuster defective.		X	
		(c). Incorrectly installed orreplaced.		X	
1.1.21: Complete braking system	Visual inspection.	(a). Other system devices damaged externally or excessively corroded in a waythat adversely affects the braking system. (b). Other system devicesdamaged		X	X
		that braking performance is affected.			
		(c). Slight leakage of air or anti- freeze.	X		

(d). Excessive leakage of air	X	
that system functionality isaffected.		
(e). Any component insecure or	X	
inadequately mounted.		
(f). Unsafe modification ² to any	X	
component.		
(g). Unsafe modification ² to any		X
component that braking		
performance is affected.		

Ite	m Method	Reasons for refusal	Assessment of deficiencies		
			Minor	Major	Dangerous
1.1.22: Test connections	Visual inspection.	(a). Missing.		X	
where fitted or required)		(b). Damaged, unusable, orleaking.		X	
1.2: Service braking perform	ance and efficiency (Roller brake	e test)			
1.2.1: Performance	During a test on a brake tester	(a). The brake effort on anywheel is		X	
Imbalance)	or, if not possible, during a road	less than 0.25 kilonewtons (kN).			
	test, apply the brakes				
	progressively up to maximum	(b). No brake effort on one ormore			X
	effort.	wheels.			
	Reasons for refusal (a), (b), (c),	(c). More than 30% difference is		X	
	(d) & (g) only apply to aroller	present in braking effort between			
	brake test.	wheels on the same axle (i.e., the			
	brake test.	brake effort on one side should not			
	Road tests should be carried out	be less than 70% of the braking			
	under dry conditions on aflat,	effort on			
	straight road.	the other side).			
		(d). Brake effort from any wheel is			X
		less than 50% of the maximum			
		effort recorded fromthe other wheel			
		on the same axle in the case of			
		steered			
		axles.			
		(e). No gradual variation inbrake		X	
		effort (grabbing).			
		(f). The brake shows abnormallag		X	
		when released.			
		(g). Excessive fluctuation of brake		X	
		force, on an individual wheel brake			
		effort fluctuates bymore than 30%.			
		(h). Where a road test is carriedout,		X	
		obvious pull to one side is present			
		when brakes are applied.			

		(i). Where a road test is carriedout,	X	
		perceptible ovality is present in the		
		service brake.		
		(j). The brake cannot beoperated	X	
		progressively.		
1.2.2: Efficiency	Test with a brake testeror, if	(a). (i)The braking effort for		
	one cannot be used for technical	vehicles registered on or after 28		
	reasons, by a road test using a	July 2010 is less than 58% of the		
	deceleration recording	test weight of the vehicle.		
	instrument toestablish the			
	braking ratio which relates to			
	the test weight of the			
			X	
		(ii) The braking effort for vehicles		
		registered before 28 July 2010 is		
		less than 55% of the		
		test weight of the vehicle.		

Item	Method	Reasons for refusal	Assessment	of deficiencies	
			Minor	Major	Dangerous
	vehicle.	(b). (i)The brake effort for vehicles registered on or after 28 July 2010 is less than 29% of the test weight of			
	Road tests should becarried out under dryconditions on a flat, straight road.	the vehicle.			
		(ii) The brake effort for vehicles registered before 28July 2010 is less than 27.5% of the test weight of the vehicle.			X
1.4.1: Performance (Imbalance)	Apply the brake duringa test on a brake tester.	(a). Where a road test is carriedout, the vehicle deviates excessively from a straight line.		X	
		(b). More than 50% differenceis present in brake effort between wheels on the same axle.		X	
1.4.2: Efficiency		(a). The brake effort is less than 16% of the test weight of the vehicle.		X	
	using either an indicating or deceleration recording instrument or with the vehicle on a slope of known gradient.	(b). The brake effort achieved for the vehicle is less than 50% of minimum required.			X
1.6: Anti-lock braking system (ABS)	of warningdevice and/or using electronic vehicle interface where possible.	(a). Malfunction indicator light,not working, not going throughthe correct sequence or indicates any kind of failure of the system.		X	
		(b). Wheel speed sensorsmissing or damaged.		X	
		(c). Wiring damaged. (d). Other components missingor damaged.		X	

		(e). Removed or disabled.	X	
		(f). System indicates failure viathe electronic vehicle interface.	X	
		(g). Communication failure	X	
		with the electronic vehicleinterface.		
1.7: Electronicbrake system	Visual inspection andinspection	(a). Malfunction indicator light,not	X	
(EBS)	of warningdevice and/or using	working, not going throughthe		
	electronic vehicle interface	correct sequence or indicates any		
	where possible.	kind of failure of the system.		

Item	Method	Reasons for refusal	Assessment of	of deficiencies	
			Minor	Major	Dangerous
		(b). Wheel speed sensorsmissing or damaged.		X	
		(c). Wiring damaged.		X	
		(d). Other components missingor damaged.		X	
		(e). Removed or disabled.		X	
		(f). System indicates failure viathe		X	
		electronic vehicle interface.			
		(g). Communication failurewith the electronic vehicle interface.		X	
1.8: Brake fluid	Visual inspection.	(a). Brake fluid contaminatedor sedimented.		X	
		(b). Brake fluid is excessively contaminated that there is imminent risk of failure.			X
2. STEERING					
2.1: Mechanical condition					
	lift with the steered axle aligned			Х	
	Using the wheel play detectors,	(b). Sector shaft twisted orsplines worn or damaged.		Х	
		(c). Sector shaft twisted or splines so worn or damaged that functionality is affected.			X
	of the operation of the steering	(d). Excessive wear or movement in sector shaft.		X	
		(e). Excessive wear or movement in sector shaft thatfunctionality is			X

	affected.		
	(f). Continuous oil leak is present		X
	from steering box/rack/or steering		
	damper.		
	(g). A linkage is damaged or	X	
	insecure.	Λ	
	insecure.		
	(h). Obvious oil leak(formation of	X	
	drops).		
	(i) Dealer Area in a constant	v	
	(i). Bushes/bearings are excessively	X	
	worn.		

Item	Method	Reasons for refusa	lAssessment	of deficiencies	
			Minor	Major	Dangerous
		(j). Excessive end float ispresent in pinion.		X	
		(k). Steering rack gaiter isinsecure,		X	
		split or missing.			
		(1). Steering system damaged, insecure, or excessively worn.			X
		(m). Any steering component has been repaired by welding(other than		X	
		by the			
		manufacturer).			
2.1.2: Steeringgear casing attachment	With vehicle on a hoistand the weight of the vehicle road	(a). Steering gear casing not properly attached.		X	
	wheels onthe ground, rotate steering wheel clockwise and anticlockwise or usinga	(b). Steering attachments dangerously loose or relative movement to chassis/bodywork			X
	specially adapted wheel play detector.	visible.			X
	Visual inspection of the attachment of gear casing to chassis.	(c). Elongated fixing holes in chassis.		Х	
		(d). A mounting bolt for steering housing is missing,		Х	
		loose or fractured.			
		(e). Steering attachmentsseriously affected.			X
		(f). Steering gear casing/housing is fractured/damaged or worn.		X	
		(g). Steering gear casing/housing is fractured/damaged or worn that			X
		directional stability is impaired, functionality affected, insufficient clearance to other			

		vehicle parts.		
		(h). Cracks or corrosion are present	X	
		around attachment points for		
		steering box, rack or		
		steering box, rack or		
		idler box.		
		(i). Axial or radial play is present in	X	
		the linkage, splinesare worn, or a		
		shaft is twisted.		
2.1.3: Steering linkage	With the vehicle on a hoist and	a). Relative movement between	X	
		a). Relative movement between	Α	
condition (idler assembly,	with the road wheel on the	components which should befixed.		
track rod/steeringarm)	ground, rock steering wheel	r		
	clockwise and anti- clockwise	(b). Excessive movement or		X
	or using a specially adapted	components are likely to become		
	wheelplay detector. Visual			
		detached.		
	inspection of steering	(c). Excessive wear at joints.	X	
	components for wear, fractures	(c). Excessive wear at joints.	Α	
	and security.	(d). Joint so excessively worn and		X
		likely to become detached.		
		(e). A drop arm/drag link isdamaged	X	
			**	
		or insecure.		

Item	Method	Reasons for refusal	Assessment	of deficiencies	s
			Minor	Major	Dangerous
		(f). A drag link or the track rodends		X	
		are obviously worn or insecure			
		(inner and outer).			
				37	
		(g). Dust covers/gaiter split,		X	
		damaged, missing or severely deteriorated/displaced.			
		ueteriorateu/displaced.			
		(h). Idler assembly mounting is		X	
		obviously loose, or axial or radial			
		play is present in the			
		assembly.			
		(i). Fractures or deformation of any		X	
		component.			
		(j). Fractures or deformation of any	7		X
		component that function isaffected.			
		(k). Track rod/steering arm is	3	X	
		obviously deformed, loose, or			
		cracked.			
		(l). A retaining or locking device		X	
		(split pin, nut, rivet, weld, etc.) is			
		missing, insecure, worn or broken.			
		(m). Misalignment of components		X	
		(e.g., track rod ordrag link).			
		(n). Any obviously unsafe		X	
		repair or modification ² to any			
		steering component.			
		(o). Any steering modification ²			X
		affecting steering function.			
2.1.4: Steering linkage	With the vehicle on a hoist and	(a). Moving steering linkagefouling		X	
operation	with the road wheels on the	a fixed part of the chassis.			

	ground, rock steering wheel clockwise and anti- clockwise or using a speciallyadapted wheel play detector. Visual inspection of steering components for wear, fractures, and security.	(b). Steering stops notoperating or missing. (c). Steering overlocking/underlocking orfouling any other component on the vehicle.	X	
2.1.5: Powersteering	Check steering systemfor leaks and hydraulicfluid reservoir level (ifvisible). With the road wheels on the ground and with the engine running, check that thepower steering system is operating.	(a). Power assistance is not available consistently over fulllock to lock range. (b). Power assistance is not operating, is disconnected, or is missing where power steering is a standard fitment by the manufacturer on all vehicles ofthe type (make and model) of vehicle being tested. (c). Power steering fluid levelis below minimum level.	X	

Item	Method	Reasons for refusal	Assessment of deficiencies		
			Minor	Major	Dangerous
		(d). Leaks are present in power		X	1
		steering system.			
		(-) A		X	
		(e). A power steering fluid pipeis fouling other components.		Α	
		fouring other components.			
		(f). Fluid pipes/hoses damaged,		X	
		excessively corroded.			
		(g). Fluid pipes/hoses or cablesso			X
		damaged that steering is			
		offootod			
		affected.			
		(h). Any power steering component		X	
		not working, worn, fractured,			
		misaligned or			
		insecure.			
		(i). Any power steering component			X
		not working, fractured, misaligned,			
		worn, orinsecure that steering is			
		affected.			
		(j). Power steering pump is worn,		X	
		noisy, leaking or has adefective			
		drive.			
		(k) Unaafa madifi aati?		v	
		(k). Unsafe modification ² toany component.		X	
		component.			
		(1). Unsafe modification ² to any			X
		component that steering is affected.			
2.2 Steering wheel and column	1				
	la	k, p			
2.2.1: Steering wheel condition		n (a). Relative movement between		X	
	(including any modifications) of the steering wheel by	steering wheel and column indicating looseness.			
	of the steering wheel by	indicating tooseness.			
L	L	1	1		

	applying reasonable force with the mass of the vehicle on the ground.	(b). Excessive movement in the steering wheel that there is a very serious risk of becoming detached.		X
	Push the steering wheelrim in various directions at right angles to the column, while applying light pressure downward andupward.	(c). Fracture or looseness of steering wheel hub, rim or spokes or absence of retaining device.	X	
		(d). Fracture or looseness of steering wheel hub, rim or spokes or absence of retainingdevice that there is a very serious risk of becoming detached.		X
2.2.2: Steering column /steeringwheel	Attempt to lift the steering wheel in line with the steering column and note any movement at the centreof the steering	(a). Excessive movement of centre of steering wheel up ordown. (b). Excessive movement of top of column radially from axis of	X	
	wheel orof the steering column.	column.		

Item	Method	Reasons for refusal	Assessment of deficienci		ies	
			Minor	Major	Dangerous	
	Push steering wheel away and pull it towards the body and	(c). Steering wheel/column/ shaft has excessive end float, isinsecure		X		
	note the movement of the steering column radially and its security of mounting.	or broken. (d). Any bush/bearings/ mounting		X		
	Check the universal joints/flexible couplings for	brackets for steering wheel/column/shaft is missing, worn, damaged or insecure.				
	wear security or deterioration.	(e). Any universal joint/clamp/		X		
	Check the presence and security of retaining and locking devices.	flexible coupling damaged, worn, insecure or badly				
	Check if there has beenany obvious repair or modification ²	deteriorated (f). Any universal joint/clamp/			X	
	carried out to the steering wheel/column/shaft or to the universal joint/clamp. An	flexible coupling damaged, worn, insecure or badly deteriorated that failure is				
	unsafe repair or modification ² carried out to any of the mechanical components of the	imminent. (g). Shear pin in telescopiccolumn		X		
	steering system, may require a modifications ² report to be	is broken. (h). Any retaining or lockingdevice		X		
	presented.	is missing or insecure (i). Steering wheel/column		X		
		attachment is defective.			X	
		(j). Steering wheel/column attachment is so defective thatthere is very serious risk of detachment.			A	
		(k). Unsafe repair ormodification ² .			X	
2.3: Steering play	With the road wheelson the ground and in the straight-ahead position, lightly turn the	(a). Free play in steering is so excessive that safe steering is affected.			X	

	steering wheel clockwise and	(b). Excessive rotational play (20° or	X	
	anti- clockwise as far as	more) is present in the steering box		
	possible without moving the	or not in accordance with the		
	road wheels. Visual inspection	requirements ¹ .		
	of free movement			
		(c). Excessive rotational play (5° or	X	
		more) is present in the rack and		
		pinion or not in accordance with the		
		requirements ¹ .		
2.4: Wheelalignment	Check alignment of steered		X	
	wheels withsuitable equipment.			
		(a). Front wheel alignment is more		
		than +/- 14m/km (in the absence of		
		manufacturer's		
		data).		
		(b). Rear wheel alignment is more	X	
		than +/- 18m/km (in theabsence of		
		manufacturer's		
		data).		
		(a) Studiolet on driving affact-1		X
		(c). Straight on driving affected;		Λ
		directional stability impaired.		

Item	Method	Reasons for refusal	Assessment o	ssessment of deficiencies		
			Minor	Major	Dangerous	
2.6. Electronic Power Steering	Visual inspection and	(a). Malfunction indicator light,not		X		
(EPS)	consistency check between the	working, not going throughthe				
	angle of the steering wheel and	correct sequence or indicates any				
	the angle of the wheels when	kind of failure of				
	switching on/off the engine,					
	and/or usingthe electronic	the system.				
	vehicle interface.	(b). Inconsistency between the		X		
		angle of the steering wheel and the		Α		
		angle of the wheels.				
		(c). The angle of the steering wheel			X	
		in relation to the road wheels is so				
		misaligned that the				
		steering is affected.				
		(d). Power assistance notworking.		X		
		(e). System indicates failure viathe		X		
		electronic vehicle interface.		11		
		ciccionic venicie interface.				
3. VISIBILITY		<u> </u>				
	h	ky or a second second	T 1			
3.1: Field of vision	Visual inspection fromdriving	(a). Obstruction, objects, or stickers	X			
	seat.	within driver's field ofview that				
		materially affects drivers view in				
		front or to the sides (outside				
		cleaning area of windscreen				
		wipers).				
		(b). Obstruction, objects, or stickers		X		
		within driver's field ofview that				
		materially affects drivers view in				
		front or to the sides, inside the				
		cleaning area of windscreen wipers				
		or outer mirrors not visible.				
3.2: Condition ofglass	Visual inspection.	(a). Windscreen missing.		X		
		(b). Visibility through inside			X	
	Condition of glass and	cleaning area of windscreen wipers				
		g y ar				

acceptable limits are set down	heavily affected.		
in Figure 1.			
	(c). Windscreen is damaged or	2	X
	discoloured beyond acceptable		
	limits (outside cleaning area of		
	windscreen wipers).		
	(d). Windscreen is damaged or	2	X
	discoloured beyond acceptablelimits		
	(inside cleaning area) ofwindscreen		
	wipers affected or outer mirrors not		
	visible.		
	(e). In vehicles first registered after	2	X
	1 July 1964 windscreen, side or rear		
	glass is not markedas automotive		
	safety glass.		
	(f). In vehicle registered on orafter 1	2	X
	January 1986 windscreen is not		
	marked as laminated or marked to		
	an equivalent certified standard ³ .		

Item	Method	Reasons for refusal	Reasons for refusal Assessment of deficiencies		
			Minor	Major	Dangerous
		(g). Windscreen or windows		X	
		insecure.			
		(h). Opening mechanism of driver's	X		
		window not operating.			
		(i). Non-glass windscreens, side,	X		
		rear windows, internal			
1		panes/partitioning, and roof glazing			
		made of material that, if fractured is			
1		likely to producefragments capable			
		of causing severe cuts to a person.			
		(j). Side or rear window so		X	
		damaged that it obstructs the			
		driver's view.			
		(k). Glass in windscreen, internal		X	
		panes/partitioning and front side			
		windows located in aposition			
		requisite for driving has a light			
		transmission level ofless than 65%.			
3.3: Rear-view mirrors or	Visual inspection.	(a). Interior rear-view mirror, or		X	
devices		where fitted as original equipment			
		by the manufacturer,an external rear			
		view mirror is missing.			
		(b). Reflecting surface of interior		X	
		mirror, or where fitted as original			
		equipment by the manufacturer,			
		external rear view mirror is			
		deteriorated or isbroken so as to			
		impair driver's			
		view.			
		(c). Mirror or device missing ornot		X	
		fitted according to the			
		requirements ¹ (Fewer than two rear-			

	view devices available).			
	(d). Mirror/device or mountingof	X		
	any mirror is loose or slightly			
	damaged.			
	(e). Mirror or device		X	
	inoperative, heavily damaged,loose,			
	or insecure.			
	(f). Mirror not adjustable.	X		
	(g). Estate or hatch back vehicle not		X	
	fitted with an exterior mirror on			
	each side of the vehicle, except in			
	the case of vehicles not fitted with			
	these			
	mirrors by the manufacturer.			
	(h). Necessary field of visionnot		X	
	covered.			

Item	Method	Reasons for refusal	Assessment o	f deficiencies	3
			Minor	Major	Dangerous
3.4: Windscreenwipers	Visual inspection andby	(a). A wiper arm or blade ismissing,		X	
	operation.	worn or defective.			
		(b). Wiper arms and blades are		X	
		operating such that the wiped area			
		is less than sufficient to give the			
		driver an adequate view.			
		(c). Wipers are not operating at	X		
		normal speed or not in accordance			
		with the requirements ¹ .			
		(d). Wiper control is not working,		X	
		defective, insecurelymounted or			
		missing.			
		(e). Wiper linkage is broken,		X	
		excessively worn or insecure.			
3.5: Windscreenwashers	Visual inspection andby	(a). Washers not operating	X		
	operation.	adequately (lack of washingfluid			
		but pump operating orwater-jet			
		misaligned).			
		(b). Washers not working orleaking.		X	
3.6: Demistingsystem	Visual inspection andby	(a). Demisting/ventilation system	X		
l	operation.	(fan) inoperative orobviously			
		defective.			
		(b). Demisting/ventilation system	X		
		not directing towardswindscreen.			
4. LAMPS, REFLECTORS	AND ELECTRICAL EQUIP	MENT			
4.1: Headlamps					
4.1.1: Condition and operat	ion Visual inspection andby	(a). Dipped beams not working		X	
	operation.	simultaneously.			
		(b). Main beams not working		X	
		simultaneously.			

(c). Main or dipped beams not		X	
working.			
(d). Light intensity is notacceptable.		X	
(e). Slightly defective	X		
projection system (reflector and			
lens).			
(f). Glass badly cracked ormissing.		X	
(g). Reflecting material		X	
damaged/discoloured ormissing.			
	working. (d). Light intensity is notacceptable. (e). Slightly defective projection system (reflector and lens). (f). Glass badly cracked ormissing. (g). Reflecting material	working. (d). Light intensity is notacceptable. (e). Slightly defective X projection system (reflector and lens). (f). Glass badly cracked ormissing.	working. (d). Light intensity is notacceptable. (e). Slightly defective X projection system (reflector and lens). (f). Glass badly cracked ormissing. X (g). Reflecting material

Item	Method	Reasons for refusal	of deficiencies	deficiencies	
			Minor	Major	Dangerous
		(h). Headlamp missing.		X	
		(i). Headlamp is		X	
		insecurely/incorrectly mounted.			
		(j). Headlamp contains		X	
		water/moisture.			
		(k). All lamps not either whiteor		X	
		yellow in colour.			
		(l). Single light/light sources; inthe		X	
		case of LED more than 50% not functioning, seriously			
		affected visibility.			
		(m). Light source and lamp not compatible.		X	
4.1.2: Alignment	Determine the horizontal simof	(a) Aim of a headlamp not within		X	
+1.2. Augument	each headlamp on dipped beam			A	
	using a headlamp aiming device	requirements ¹ .			
	or using the electronic vehicle interface.	(b). Headlamps are dipping tothe		X	
		right.			
		(c). European type headlamps.			
		For headlamps, whose centre isnot		X	
		more than 850mm above the ground	1		
		the horizontal cut off line does not lie between the -0.5% and -2%			
		horizontal lines.			
		For headlamps, whose centre ismore			
		than 850mm above the ground the			
		horizontal cut off line does not lie between the - 1.25% and -2.75%		X	
		horizontal lines.		Λ	
		The junction of the 15 degreecut off			
		and horizontal cut off line does not			

	lie between the 0% and -2% vertical	
	lines.	
		X
	(d). British American Type	
	Headlamp (checked on dipbeam)	
	readamp (encerced on dipoedin)	
	The upper edge of the hot spotdoes	
	not lie between the 0% and -2.75%	
	horizontal lines.	X
		A
	The right-hand edge of the hotspot	
	does not lie between the 0% and -	
	2% vertical lines.	
		X

Item	Method	Reasons for refusal	Assessment	of deficiencies	
			Minor	Major	Dangerous
		() D :: 1 A :			
		(e). British American Type			
		Headlamp (checked on mainbeam)			
		For headlamps, whose centre isnot			
		more than 850mm above the ground			
		the hot spot centre does not lie			
		between the 0% and -2% horizontal			
		lines.		X	
		For headlamps, whose centre ismore			
		than 850mm above the ground the			
		hot spot centre doesnot lie between			
		the 0% and - 2.75% horizontal			
		lines.			
		The centre of the hot spot does not			
		lie between the 0% and -2% vertical		X	
		lines.		74	
				X	
		(f). System indicates failure viathe		X	
		electronic vehicle interface.			
4.1.3: Switching		(a). Switch does not operate in	X		
		accordance with the requirements ¹ .			
	vehicleinterface.	(b). Maximum permitted light		X	
		brightness to the front exceeded.			
		(a) Europian of a 1		v	
		(c). Function of control		X	
		device/switch impaired or			
		defective.			

		(d). The dip or headlampswitch	X	
		defective.		
		(e). The dip or headlamp switchis	X	
		insecurely mounted or		
		missing.		
		(f). System indicates failure viathe	X	
		electronic vehicle interface.		
		electronic venicle interface.		
4.1.4. Compliancewith	Visual inspection andby	(a). Lamps do not show a light of the	X	
requirements ¹ .	operation.	same emitted colour, or brightness,		
		position, or markings not in		
		accordance with the requirements ¹ .		
		•		
		(b). Products on lens or light source	X	
		which obviously reducelight		
		brightness or change		
		emitted colour.		
		(c). Light source and lamp not	X	
		compatible.		
4.1.5. Levelling devices (wh	ereVisual inspection andby	(a). Where mandatory an automatic	X	
mandatory)	operation, if possible, or using	headlamp levelling device or		
,	theelectronic vehicle	manual headlamp levelling device		
	meelectronic venicie			
		not operating.		

Item	Method	Reasons for refusal Assessment of deficiencies			
			Minor	Major	Dangerous
	interface.	(b). Manual headlamp levelling		X	
		device cannot be operated from			
		driver's seat.			
		(c). System indicates failure viathe		X	
		electronic vehicle interface.			
4.1.6. Headlampcleaning	Visual inspection andby	(a). Where a headlamp cleaning		X	
device (where mandatory)	operation if possible.	device is mandatory (HID), the			
		cleaning device is not present or			
		operating correctly.			
4.2 F4 1		1			
4.2. Front and rear position la	mps, side marker lamps and	i uayume running iamps			
4.2.1: Conditionand operation	Visual inspection andby	(a). Any lamp with a single light		X	
	operation.	source not working ordefective.			
		(b). Lens is missing, broken orbadly		X	
		cracked.			
		(c). A lamp is insecurelymounted.	X		
		(d). A lamp so insecurely mounted		X	
		that there is a very serious risk of			
		becoming detached.			
		(e). A lamp is missing or is not		X	
		clearly visible.			
		(f). Lamps are not of the same		X	
		dimensions and intensity.			
		(g). Lamps are not fitted		X	
		symmetrically.			
		(h). Contains water/moisture.	X		
		(i). Defective light source, (single		X	
		light source or in thecase of LED less than 50% functioning.)			
		1055 than 50 /0 functioning.)			

		(j). Side marker lamp notcorrect colour.	X
4.2.2: Switching	Visual inspection andby operation.	(a). For lights other than daytime running lights, switchdoes not operate in accordance with the requirements ¹ .	X
		(b). Rear position lamps and side marker lamps can be switched off when headlamps are on.	X

Item	Method	Reasons for refusal Assessment of deficiencies			
			Minor	Major	Dangerous
		(c). Function of control		X	
		device/switch impaired ordefective.			
		(d). Switch insecurely mountedor		X	
		missing.			
4.2.3: Compliancewith	Visual inspection andby	(a). A front lamp(s) showing a		X	
requirements ¹	operation.	colour other than white or a rear			
		lamp(s) showing a colour			
		other than red.			
		(b). Products on lens or lightsource	X		
		which reduce light, brightness or			
		change emitted			
		colour.			
		(c). Heavily reduced light		X	
		brightness.			
		(d). Lamp, emitted colour, position,	X		
		brightness or markingnot in			
		accordance with the			
		requirements ¹ .			
4.3. Stop lamps					
4.3.1 Conditionand operation	Visual inspection andby	(a). All stop lamps or lightsources			X
	operation.	not functioning.			
		(b). Slightly defective lens (no	X		
		influence on emitted light).			
		(c). Any lamp is insecurelymounted.	X		
		(d). A lamp so insecurely mounted		X	
		that there is a veryserious risk of			
		becoming detached.			
		(e). Any lamp is missing or not		X	
		clearly visible.			

(f). A stop lamp is not workingor		X	
defective but at least one is still			
functioning.			
(g). Heavily defective lens, missing,		X	
broken or badly cracked (emitted			
light affected).			
(h). Contains water/moisture.	X		
(i). Defective light source, (single		X	
light source or in thecase of LED			
less than 50% functioning).			

Item	Method	Reasons for refusal	Assessment o	f deficiencies	
			Minor	Major	Dangerous
		(j). Not of the same dimensions and		X	
		power.			
		(k). Incorrectly positioned, not		X	
		symmetrically located.			
4.3.2: Switching	Visual inspection and	by (a). Delay in the operation of stop		X	
	operation or using the electro	oniclamps or does not operatein			
	vehicleinterface.	accordance with the requirements ¹ .			
		(b). Function of control		X	
		device/switch impaired or			
		defective.			
		(c). System indicates failure viathe		X	
		electronic vehicle interface.			
		(d). Emergency brake light		X	
		functions fail to operate, or donot			
		operate correctly.			
		(e). No operation at all.			X
4.3.3: Compliancewith	Visual inspection andby	(a). Any lamp is not brighter than		X	
requirements ¹	operation.	tail lights.			
		(b). Any lamp is not red in colour.		X	
		(c). Lamps do not show a light of the		X	
		same emitted colour or brightness,			
		position, or markingsnot in			
		accordance with the			
		requirements ¹ .			
		(d). White light showing to the rear		X	
		or heavily reduced light brightness.			
4.4. Direction indicator and l	hazard warning lamps		<u> </u>		1
4.4.1: Conditionand operation	visual inspection andby	(a). Slightly defective lens (no	X		
	operation.	influence on emitted light).			

	(b). Heavily defective lens (emitted		X	
	light affected).			
	(c). Any indicator lamp isinsecurely	X		
	mounted.			
	(d). An indicator lamp so insecurely		X	
	mounted that there is a very serious			
	risk of becoming detached.			
	(e). Contains water or moisture.	X		
	(f). Any indicator lamp is missing,		X	
	not fitted symmetrically or is not			
	clearly visible.			
	(g). Any indicator lamp is not		X	
	working or is faulty.			
	-			
	(h). A lens is broken or is missing.		X	

Item	Method	Method Reasons for refusal			Assessment of deficiencies		
			Minor	Major	Dangerous		
		(i). Defective light source, (single		X			
		light source or in the case of LED					
		less than 50% functioning).					
4.4.2: Switching	Visual inspection andby	(a). Indicator switch is faulty or	X				
	operation.	does not operate in accordance with					
		the requirements ¹ .					
		(b). Indicator switch not working or		X			
		missing.					
4.4.3: Compliance with	Visual inspection andby	(a). Lamp, emitted colour, position,		X			
requirements ¹	operation.	brightness or marking not in					
		accordance with the requirements ¹					
		(not amber in colour).					
		(b). Brightness, colour or marking		X			
		not in accordance with the					
		requirements ¹ .					
4.4.4: Flashingfrequency	Visual inspection andby	(a). Rate of flashing not in	X				
	operation	accordance with the requirements ¹					
		(not flashing constantly between 60					
		and 120 flashes per minute).					
4.5: Front and rear fog lamps	5						
4.5.1: Condition andoperatio	n Visual inspection andby	(a). Slightly defective lens (no	X				
	operation.	influence on emitted light).					
		(b). Heavily defective lens (emitted		X			
		light affected).					
		(c). A lamp not securely attached.	X				
		(d). A lamp so insecurely mounted		X			
		that there is a very serious risk of					
		becoming detached or dazzling					
		occoming detached of dazzinig					

		oncoming traffic.			
		(e). Front fog lamp is incorrectly		X	
		positioned.		A	
		(f). Rear fog lamp missing or not clearly visible.		X	
		(g). Rear fog lamp lens broken, missing or badly cracked.		X	
		(h). Front or rear fog lamp contains water/moisture.	X		
		(i). Defective light source, (single light source or in the case of LED		X	
		less than 50% functioning).			
4.5.3. Switching	Visual inspection andby operation.	(a). Switch does not operate in accordance with the requirements ¹ .	X		
		(b). Switch is not working or defective.		X	
4.5.4:	Visual inspection and by operation.	(a). Front fog lamp is not showing white or yellow light.		X	
Compliance with requirements ¹	Height requirements for auxiliary headlamp and fog lamp are set down in	(b). Rear fog lamp not red in colour.		X	
	Figure 2.				

Item	Method	Reasons for refusal	Assessment o	of deficiencies	
			Minor	Major	Dangerous
		(c). Lamps do not show a light of the		X	
		same emitted colour or brightness,			
		position, or markings			
		not in accordance with the			
		requirements ¹ .			
		(d). System does not operate in		X	
		accordance with the requirements ¹ .			
4.6. Reversing lamps	1				
4.6.1: Conditionand operation	Visual inspection andby	(a). Defective light source/lens or	X		
	operation.	lamp insecurely mounted.			
		(b). Lens broken, missing or badly		X	
		cracked.			
		(c). Lamp so insecurely mounted		X	
		that there is a very serious risk of it			
		becoming detached.			
		(d). Lamp missing or not clearly		X	
		visible.			
		(e). Contains water or moisture.	X		
		(f). Lamp not white in colour when		X	
		operational.			
4.6.2. Compliance with	Visual inspection andby	(a). Lamps do not show a light of the		X	
requirements ¹	operation.	same emitted colour or brightness,			
		position, or markingsnot in			
		accordance with the			
		requirements ¹ .			
		(b). Lamp not white in colour when		X	
		operational.			
4.6.3. Switching	Visual inspection andby	(a). Reversing lamp can be switched		X	
	operation.	on with gear not in reverse position.			

		(b). Switch does not operate in	X		
		accordance with the requirements ¹ .			
4.7: Rear registration plate lan	ıp				
4.7.1: Conditionand operation	Visual inspection andby	(a). Lamp showing direct (not	X		
	operation.	reflected) white light to rear.			
		(b). Defective light source, (single		X	
		light source or in the case of LED			
		less than 50% functioning).			
		(c). Lamp lens is missing, broken or	X		
		badly cracked.			
		(d). Lamp is missing or is not	X		
		securely attached.			
		(e). Lamp is so insecurely mounted		X	
		that there is a very serious risk of it			
		becoming detached.			
4.7.2 Compliance with	Visual inspection andby	(a). System does not operate in	X		
requirements ¹	operation.	accordance with the requirements ¹			
		(Lamp is not white in colour when			

Item	Method	Reasons for refusal	Assessment o	f deficiencies	
			Minor	Major	Dangerous
		operational).			
4.8. Retro-reflectors, conspicui	ty (retro reflecting) markin	ngs and rear marking plates			
4.8.1: Condition	Visual inspection.	(a). A rear reflector is so damaged		X	
		that effectiveness is seriously			
		reduced.			
		(b). A rear reflector is insecurely	X		
		mounted.			
		(c). A rear reflector is so insecurely		X	
		mounted that it is likely to fall off.			
		(d). One or both rear reflectors are		X	
		missing.			
		(e). Rear reflectors are not matching		X	
		in size and appearance.			
		(f). Rear reflectors are not fitted	X		
		symmetrically.			
4.8.2 Compliance	Visual inspection.	(a). Device, reflected colour or	X		
withrequirements ¹		position not in accordance with the			
		requirements ¹ .			
		(b). Missing or reflecting red colour		X	
		to the front or white colour to the			
		rear.			
4.9: Tell-tales mandatory for li	ghting equipment				
4.9.1. Conditionand operation	Visual inspection andby	(a). Indicator tell-tale is not working	X		
	operation.	or is faulty.			
		(b). Tell-tale not operating for main		X	
		beam headlamp or rear fog lamp.			
4.9.2. Compliance with	Visual inspection andby	(a). Not in accordance with the	X		
requirements ¹	operation.	requirements ¹ .			

4.10. Electrical connections	Visual inspection: if possible,	(a). Socket/components not securely	X		
between towing vehicle (where	examine the electrical	attached.			
towing coupling isfitted)	continuity of the connection.				
		(b). Socket/components so		X	
		insecurely mounted that it is likely			
		to fall off.			
		to rail oir.			
		(c). Damaged or deteriorated	X		
		insulation.			
		(d). Damaged or deteriorated		X	
		insulation that is likely to cause a			
		short-circuit fault.			
		(e). Trailer or towing vehicle		X	
		electrical connections not			
		functioning correctly (Incorrect or			
		no outputs from socket).			
4.11. Electricalwiring	Visual inspection with vehicle	(a). Wiring/insulation deteriorated		X	
	on a hoist, including inside the	likely to cause a short-circuit fault.			
	engine compartment (if				
	applicable).	(b). Wiring extremely deteriorated			X
		(relevant parts for braking,			
		ataorina)			
		steering).			

Item	Method	Reasons for refusal	Assessment o	of deficiencies	
			Minor	Major	Dangerous
		(c). Wiring is liable to interfere with		X	
		the driver's control of the vehicle.			
		(d). Slightly deteriorated or insecure	X		
		wiring/insulation.			
		(e). Fixings loose, touching sharp		X	
		edges, connectors likely to be			
		disconnected.			
		(f). Wiring likely to touch hot parts,			X
		rotating parts, or the ground,			
		connectors disconnected (relevant			
		parts for braking, steering).			
		(g). After-market items with the		X	
		exceptions of anti-theft systems,			
		taxi signs and light failure			
		indicators not being wired through			
		ignition switch or a fuse.			
		(h). Use of unsuitable		X	
		wiring/electrical connections, e.g.,			
		household wiring/bell wiring etc.			
		(i). Ignition switch is missing or		X	
		faulty.			
		(j). Damaged or deteriorated			X
		insulation, imminent risk of fire,			
		formation of sparks.			
4.12: Non obligatory lampsand Visual ins	spection andby	(a). A lamp/retro-reflector fitted not		X	
retro- reflectors (auxiliary operation		in accordance with the			
		requirements ¹ . (Emitting/reflecting			
lamps)		red light to the front or white light			
		to the rear).			
		(b). An auxiliary lamp is insecurely	X		

1		
	mounted.	
	(c). An auxiliary lamp is so	X
	insecurely mounted that there is a	
	very serious risk of becoming	
	detached.	
	(d). Lamp operation not in	X
	accordance with the requirements ¹	
	(auxiliary lamp switch is defective	
	or does not operate independently	
	of side light).	
	(e). An auxiliary lamp is not	X
	showing white or yellow light to the	
	front.	
	(f). An auxiliary lamp is showing	X
	white light to the rear.	
	(g). An auxiliary lamp is set in main	X
	beam position and does not	
	extinguish when dipped beams are	
	brought into operation.	
	(h). Number of headlights	X
	simultaneously operating exceeding	
	permitted light brightness (where	
	measured).	
4.13. Battery(ies) Visual inspection.	(a). Battery mounting is	X
7.13. Datter y(tes) y Isuai inspection.		Δ
	unsatisfactory.	

Item	Method	Reasons for refusal	Assessment of deficiencies		
			Minor	Major	Dangerous
		(b). Battery mounting insecure ornor		X	
		properly attached.			
		(c). Risk of battery short-circuiting		X	
		with other components.			
		(d). Leakages of hazardous		X	
		substances from battery are evident.			
		(e). Switch (if required) defective.		X	
		(f). Fuses (if required) defective.		X	
		(g). Inappropriate (if required)		X	
		ventilation.			
5. AXLES, WHEELS, TYRES	AND SUSPENSION				
5.1: Axles					
5.1.1 Axles	Visual inspection withvehicle	(a). Axle fractured or deformed.			X
	on a hoist withthe use of wheel play detectors where possible.	(b). Axle fixing to vehicle insecure.		X	
	play detectors where possible.	(c). Axle stability impaired,			X
		(c). Axie stability impaired,			, A
		functionality affected: Extensive			
		movement relative to its fixtures.			
		(d). Axle is obviously out of line.		X	
		(e). Unsafe modification ² .		X	
		(f). Unsafe modification ² that			X
		stability is impaired, functionality			
		affected, insufficient clearance to			
		other vehicle parts or to the ground.			
		(g). Mounting bushes, bearing, or		X	
		bearing carrier, shafts, ball joints,			
		obviously loose, worn or insecure.			

5.1.2: Stub axles	Visual inspection withthe	(a). Stub axle fractured/damaged or		X
	vehicle on a hoist. Rock the	bent.		
	wheel or apply a lateral force to			
	each wheel (while raised off the	(b). Excessive wear in the swivelpin	X	
	ground) and note the amount of	and/or bushes/bearings.		
	upward movement of the wheel	(c). A component is insecure,		X
	relative to the stub axle.	likelihood of loosening; directional		
		stability impaired.		
		(d). Excessive movement between	X	
		stub axle and axle beam (Hive type		
		1.6mm, others 1mm).		
		(e). Excessive movement between		X
		stub axle and axle beam that		
		directional stability is impaired.		
		(f). Stub axle pin loose in axle.	X	
		(g). Stub axle pin so loose in axle		X
		that directional stability is impaired.		

Item	Method	Reasons for refusal	Assessment of deficiencies		
			Minor	Major	Dangerous
		(h). Kingpin retaining or locking		X	
		device absent, insecure, worn, or			
		broken.			
5.1.3: WheelBearings	Visual inspection with the	(a). Excessive play in a wheel		X	
	vehicle on a hoist. Rock the	bearing.			
	wheel or apply a lateral force to				X
	each wheel (while raised off the				, A
	ground) Check for any play,	bearing that directional stability is			
	roughness, or harshnessin the	impaired.			
	bearings by spinning each	(c). Wheel bearing too tight or			X
	wheel rapidly and listening.	jammed.			
		jammed.			
		(d). Wheel bearing is so tight that			X
		there is a danger of overheating or			
		seizing.			
		(e). Bearing(s) or hub are worn or		X	
		damaged.			
5.2: Wheels and tyres					
5.2.1: Road Wheelhub	Visual inspection.	(a). Any wheel nuts or studsmissing		X	
		or loose.			
		(b). Any stud or nut is in such a			X
		condition that there is an obvious			
		danger that the wheel(s) will come			
		loose.			
		(c). Any stud hole is elongated or		X	
		damaged.			
		(d). Any studs or nuts are damaged,		X	
		or threads stripped or crossed.			
		(e). Any wheel nut is incorrectly		X	
		fitted.			
		(f). An incorrect wheel nut is fitted.		X	

		(g). Hub worn or damaged.	X	
		(h). Hub worn or damaged in such a		X
		way that secure fixing of wheels is		
		affected.		
		arrected.		
5.2.2: Wheels	Visual inspection of both sides	(a). Any crack, fractures, or		X
	of each wheel with vehicle on a	defective weld present in a wheel.		
	hoist.			
		(b). Wheel badly distorted (more	X	
		than 13mm (1/2") askew or		
		buckled) or worn.		
		(c). Wheel so badly distorted that		X
		secure fixing to hub is affected or		
		the secure fixing of the tyre is		
		affected.		
		(d). A wheel is incorrectly fitted -	X	
		wheel size, technical design,		
		compatibility, or type not in		
		accordance with the requirements ¹		
		and affecting road safety.		

Item	Method	Reasons for refusal	Assessment o	f deficiencies	
			Minor	Major	Dangerous
		(e). A wheel is damaged such that		X	
		tyre damage or seal damage can			
		occur.			
		(f). Different size wheels are fitted		X	
		on the same axle.			
		(g). Any spoke or other wheel		X	
		component is in such a condition			
		that there is a danger of failure.			
		(h). Wheel embellishers or wheel	X		
		covers not removed.			
5.2.3: Tyres	Visual inspection of the	(a). Insufficient load capacity (Tyre	X		
	entire tyre by either rotating the road wheel	load index rating for a single tyre is			
	with it off the ground and the vehicle on a	less than 50% of the design axle			
	hoist. Repairable/non-	weight).			
	repairable tyre areas				
	are set down in Figure 3	(b). Tyres fitted to the same axle are		X	
		not of the same size, aspect ratio or			
		type (i.e., cross ply or radial, ply			
		run flat, winter or summer).			
		(c). Radial ply tyres are fitted to the		X	
		front wheels but not to the rear			
		wheels.			
		(d). Speed rating of tyres cannot be		X	
		determined on inspection or is			
		insufficient for maximum legal			
		speed limit.			
		(e). A space saving tyre is fitted on		X	
		an axle.			
		(f). Tyre protrudes beyond			X
		bodywork or touches other fixed			

vehicle parts impairing safe driving.			
(g). Tyre is not fit for purpose.		X	
(h). Any tyre fitted in the incorrect		X	
direction (directional tyres) or			
wrong side out (asymmetrical			
tyres).			
(i). An E or e mark is not visible on		X	
the tyre or not in accordance with			
the requirements ¹ .			
(j). Any serious damage to the tyre		X	
or a cut in tyre that is longer than			
25mm or 10% of section width			
(whichever is the shorter).			
(k). A tyre cord is visible or			X
damaged.			
(l). Tyre tread depth is less than			X
1.6mm in the centre three-quarters			
of the tread pattern.			
(m). Tyre rubbing against other	X		
components (flexible anti spray			
devices).			
(n). Tyre rubbing against other		X	
components (safe driving not			
impaired).			
(o). Re-grooved tyres not in		X	
accordance with requirements ¹ .			

Item	Method	Reasons for refusal	Assessment of deficiencies		
			Minor	Major	Dangerous
		(p). Tyre is re-grooved so that cord			X
		protection layer is affected.			
		(q). Tyre(s) obviously underinflated	X		
		and cannot be inflated.			
		(r). A tyre is incorrectly seated on		X	
		wheel rim.			
		(s). The ply or cord structure is			X
		ruptured or exposed, tread is lifting,			
		a lump or bulge has been caused by			
		separation of rubber from cords or			
		weakness in cord structure, or tread			
		distorted or damaged.			
		(t). Obvious damage or distortion of		X	
		a valve stem is present.			
		(u). A valve stem is chafing against		X	
		valve hole.			
		(v). Tyre has been repaired with the		X	
		use of a repair plug outside of the			
		central three-quarters tread area.			
		(w). In a vehicle first registered on		X	
		or after 1 January 2015, Tyre			
		pressure monitoring system			
		(TPMS) malfunctioning or			
		obviously inoperative.			
		(x). Tyre tread wear indicator		X	
		becomes exposed.			
5.3: Suspension system	<u> </u>	<u> </u>			
5.3.1: Spring (coil/leaf),	Visual inspection withvehicle	(a). Spring/torsion bar mounting is		X	
stabiliser andtorsion bar	on a hoist withthe use of wheel	obviously loose/broken, cracked or			
	play detectors where possible.	damaged.			

•		 	
	(b). Relative movement visible		X
	fixings very seriously loose.		
	inangs very seriously loose.		
	(c). A damaged, cracked, fractured,	X	
	worn or exhausted spring		
	worn or extrausted spring		
	component (including clamps).		
	(d). Main spring (coil/leaf), or		X
	(-):		
	additional leafs very seriously		
	affected.		
	(e). Spring missing.		X
	(f). Any obviously unsafe	X	
	modification ² or repair.		
	(g). Insufficient clearance to other		X
	vehicle parts; spring system		
	inoperative.		
	4) 6 : (:14 6	X	
	(h). Spring (coil/leaf) or torsion bar	X	
	fitted incorrectly.		
	-		
	(:) A I f	X	
	(i). Any Leaf spring is broken or	X	
	repaired by welding.		

Item	Method	Reasons for refusal	Assessment of deficiencies		
			Minor	Major	Dangerous
		(j). A U-bolt is loose or missing.		X	
		(k). A coil spring or torsion bar is		X	
		broken/cut.			
		(l). A locking device is missing or insecurely fitted.		X	
		(m). Spring eye-bolts/shackle pins		X	
		are worn, incorrectly positioned, are			
		of an incorrect type or are missing.			
		(n). A spring eye-bolt/shackle pin is obviously loose in its bush.		X	
		(o). Spring or shackle bushes or		X	
		slipper pads: are worn, missing			
		perished or cracked.			
		(p). A spring centre bolt missing, damaged or broken.		X	
		(q). A bump stop is removed damaged or ineffective.		X	
5.3.2: Shockabsorber(s)	Visual inspection withvehicle	(a). A shock mounting bracket or		X	
	on a hoist or using special equipment.	bush is missing, loose, worn, or damaged.			
		(b). Shock absorber loose.		X	
		(c). A shock absorber is missing or damaged, showing signs of obvious leakage or malfunction.		X	
5.3.2.1: Efficiencytesting	Use a suspension performance tester and compare left/right	(a). An imbalance of more than 30% performance exists between		X	
of damping	values.	left and right-hand suspension.			
		(b). Given minimum values not		X	

		reached.		
5.3.3: Torque tubes, radius	Visual inspection withvehicle	(a). I. Wishbones, swinging arm,	X	
arms, wishbonesand	on a hoist withthe use of wheel	track control arm, suspension strut:		
suspension arms	play detectors where possible.	attachment of component to chassis		
		or axle is insecure or obviously		
		worn.		
		II. Wishbones, swinging arm, track		X
		control arm, suspension strut:		
		attachment of component so		
		insecure that directional stability of		
		the vehicle is impaired.		
		III. Wishbones, swinging arm, track	X	
		control arm, suspension strut: a		
		component or mounting is cracked,		
		corroded, damaged or deformed.		
		(b). I. Anti-roll bar, torque arm/rod,	X	
		radius rod/link: a component is		
		missing or broken.		
		II. Anti-roll bar, torque arm/rod,	X	
		radius rod/link: a component isloose		
		or obviously worn.		
		III. Anti-roll bar, torque arm/rod,	X	
		radius rod/link: a component is		
		cracked, damaged or deformed.		

on a hoist. and/or bushes or at suspension joints or a component is insecure or worn. (b). A component is so excessively worn or loose that directional stability of the vehicle is impaired. (c). Retaining or locking devices missing, insecure, worn or broken. (d). Dust covers/gaiter split, damaged/ displaced, missing or severely deteriorated. 5.3.5: Air Visual inspection. (a). System inoperable, vehicle x sitting on bump stops.	Item	Method	Reasons for refusal	Assessment of deficiencies		
deformed or corroded to such an extent that the security or alignment of the suspension component is affected. (d). Geometry obviously incorrect. (e). Any obviously inserter repair or modification' to the suspension system. (f). Any obviously unsafe repair or modification' to the suspension system. (g). Any obviously unsafe repair or modification' to the suspension system, insufficient clearance to other vehicle parts: system inoperative. (a). Excessive wear in swivel pin and/or bushes or at suspension oioints or a component is insecure or worn. (b). A component is so excessively worn or loose that directional stability of the vehicle is impaired. (c). Retaining or locking devices missing, insecure, worn or broken. (d). Dust covers/gaiter split, damaged/ displaced, missing or severely deteriorated. Visual inspection. (a). System inoperable, vehicle stiting on hump stops.				Minor	Major	Dangerous
deformed or corroded to such an extent that the security or alignment of the suspension component is affected. (d). Geometry obviously incorrect. (e). Any obviously inserter repair or modification' to the suspension system. (f). Any obviously unsafe repair or modification' to the suspension system. (g). Any obviously unsafe repair or modification' to the suspension system, insufficient clearance to other vehicle parts: system inoperative. (a). Excessive wear in swivel pin and/or bushes or at suspension oioints or a component is insecure or worn. (b). A component is so excessively worn or loose that directional stability of the vehicle is impaired. (c). Retaining or locking devices missing, insecure, worn or broken. (d). Dust covers/gaiter split, damaged/ displaced, missing or severely deteriorated. Visual inspection. (a). System inoperable, vehicle stiting on hump stops.			(a) Suspension mounting area			v
extent that the security or alignment of the suspension component is affected. (d), Geometry obviously incorrect. (e). Any obviously unsafe repair or modification' to the suspension system. (f). Any obviously unsafe repair or modification' to the suspension system. (g). Any obviously unsafe repair or modification' to the suspension system, insufficient clearance to other vehicle parts; system inoperative. (a). Excessive wear in swivel pin and/or bushes or at suspension joints or a component is insective or worn. (b). A component is so excessively worn or loose that directional stability of the vehicle is impaired. (c). Retaining or locking devices missing, insecure, worn or broken. (d). Dust covers/gaiter split, damaged/ displaced, missing or severely deteriorated. Visual inspection. (a). System inoperable, vehicle sitting on bump stops.						Λ
of the suspension component is affected. (d). Geometry obviously incorrect. (e). Any obviously unsafe repair or X modification' to the suspension ysatem. (f). Any obviously unsafe repair or modification' to the suspension system. (g). Any obviously unsafe repair or modification' to the suspension system, insufficient clearance to other vehicle parts; system inoperative. (a). Excessive wear in swivel pin X and/or bushes or at suspension ionits or a component is insecure or worn. (b). A component is so excessively worn or loose that directional stability of the vehicle is impaired. (c). Retaining or locking devices missing, insecure, worn or broken. (d). Dust covers/gaiter split, X samaged/ displaced, missing or severely deteriorated. Visual inspection. (a). System inoperable, vehicle stiting on bump stops.						
affected. (d). Geometry obviously incorrect. (e). Any obviously unsafe repair or modification ² to the suspension system. (f). Any obviously unsafe repair or modification ² to the suspension system. (f). Any obviously unsafe repair or modification ² to the suspension system, insufficient clearance to other vehicle parts; system inoperative. (a). Excessive wear in swivel pin and/or bushes or at suspension joints or a component is insecure or worm. (b). A component is so excessively worn or loose that directional stability of the vehicle is impaired. (c). Retaining or locking devices missing, insecure, worn or broken. (d). Dust covers/gatter split, damaged/ displaced, missing or severely deteriorated. Visual inspection. (a). System inoperable, vehicle stiting on bump stops.			extent that the security of disgiment			
(d). Geometry obviously incorrect. (e). Any obviously unsafe repair or modification ² to the suspension system. (f). Any obviously unsafe repair or modification ² to the suspension system, insufficient clearance to other vehicle parts; system inoperative. (g). Experimental parts; system inoperative. (g). Excessive wear in swivel pin and/or bushes or at suspension ioints or a component is insecure or worn. (h). A component is so excessively worn or loose that directional stability of the vehicle is impaired. (c). Retaining or locking devices missing, insecure, worn or broken. (d). Dust covers/gaiter split, damaged/ displaced, missing or severely deteriorated. Visual inspection. (a). System inoperable, vehicle sitting on bump stops.			of the suspension component is			
(e). Any obviously unsafe repair or modification to the suspension system. (f). Any obviously unsafe repair or modification to the suspension system, insufficient clearance to other vehicle parts; system inoperative. 5.3.4: Suspensionjoints Visual inspection withvehicle on a hoist. (a). Excessive wear in swivel pin and/or bushes or at suspension joints or a component is insecure or worn. (b). A component is so excessively worn or loose that directional stability of the vehicle is impaired. (c). Retaining or locking devices missing, insecure, worn or broken. (d). Dust covers/gaiter split, damaged/ displaced, missing or severely deteriorated. 5.3.5: Air Visual inspection. (a). System inoperable, vehicle sitting on bump stops.			affected.			
modification ² to the suspension system. (f). Any obviously unsafe repair or modification ³ to the suspension system, insufficient clearance to other vehicle parts; system inoperative. (a). Excessive wear in swivel pin on a hoist. Visual inspection withvehicle on a hoist. (b). A component is insecure or worn. (b). A component is so excessively worn or loose that directional stability of the vehicle is impaired. (c). Retaining or locking devices X missing, insecure, worn or broken. (d). Dust covers/gaiter split, damaged/ displaced, missing or severely deteriorated. Visual inspection. (a). System inoperable, vehicle sitting on bump stops.			(d). Geometry obviously incorrect.		X	
modification ² to the suspension system. (f). Any obviously unsafe repair or modification ³ to the suspension system, insufficient clearance to other vehicle parts; system inoperative. (a). Excessive wear in swivel pin on a hoist. Visual inspection withvehicle on a hoist. (b). A component is insecure or worn. (b). A component is so excessively worn or loose that directional stability of the vehicle is impaired. (c). Retaining or locking devices X missing, insecure, worn or broken. (d). Dust covers/gaiter split, damaged/ displaced, missing or severely deteriorated. Visual inspection. (a). System inoperable, vehicle sitting on bump stops.						
system. (f). Any obviously unsafe repair or modification? to the suspension system, insufficient clearance to other vehicle parts; system inoperative. Visual inspection withvehicle (a). Excessive wear in swivel pin and/or bushes or at suspension joints or a component is insecure or worn. (b). A component is necure or worn. (b). A component is so excessively worn or loose that directional stability of the vehicle is impaired. (c). Retaining or locking devices missing, insecure, worn or broken. (d). Dust covers/gaiter split, damaged/ displaced, missing or severely deteriorated. Visual inspection. (a). System inoperable, vehicle sitting on bump stops.			(e). Any obviously unsafe repair or		X	
(f). Any obviously unsafe repair or modification? to the suspension system, insufficient clearance to other vehicle parts; system inoperative. 5.3.4: Suspensionjoints Visual inspection withvehicle on a hoist. (a). Excessive wear in swivel pin X and/or bushes or at suspension joints or a component is insecure or worn. (b). A component is so excessively worn or loose that directional stability of the vehicle is impaired. (c). Retaining or locking devices missing, insecure, worn or broken. (d). Dust covers/gaiter split, damaged/ displaced, missing or severely deteriorated. 5.3.5: Air Visual inspection. (a). System inoperable, vehicle sitting on bump stops.			modification ² to the suspension			
modification² to the suspension system, insufficient clearance to other vehicle parts; system inoperative. 5.3.4: Suspensionjoints Visual inspection withvehicle on a hoist. (a). Excessive wear in swivel pin and/or bushes or at suspension joints or a component is insecure or worn. (b). A component is so excessively worn or loose that directional stability of the vehicle is impaired. (c). Retaining or locking devices missing, insecure, worn or broken. (d). Dust covers/gaiter split, damaged/ displaced, missing or severely deteriorated. 5.3.5: Air Visual inspection. (a). System inoperable, vehicle sitting on bump stops.			system.			
modification² to the suspension system, insufficient clearance to other vehicle parts; system inoperative. 5.3.4: Suspensionjoints Visual inspection withvehicle on a hoist. (a). Excessive wear in swivel pin and/or bushes or at suspension joints or a component is insecure or worn. (b). A component is so excessively worn or loose that directional stability of the vehicle is impaired. (c). Retaining or locking devices missing, insecure, worn or broken. (d). Dust covers/gaiter split, damaged/ displaced, missing or severely deteriorated. 5.3.5: Air Visual inspection. (a). System inoperable, vehicle sitting on bump stops.			(O.A. 1 : 1 . 6 . :			V
system, insufficient clearance to other vehicle parts; system inoperative. 5.3.4: Suspensionjoints Visual inspection withvehicle on a hoist. (a) Excessive wear in swivel pin and/or bushes or at suspension joints or a component is insecure or worm. (b) A component is so excessively worm or loose that directional stability of the vehicle is impaired. (c) Retaining or locking devices missing, insecure, worm or broken. (d) Dust covers/gaiter split, damaged/ displaced, missing or severely deteriorated. Visual inspection. (a) System inoperable, vehicle X						X
other vehicle parts; system inoperative. 5.3.4: Suspensionjoints Visual inspection withvehicle on a hoist. Visual inspection withvehicle on a hoist. (a). Excessive wear in swivel pin and/or bushes or at suspension joints or a component is insecure or worn. (b). A component is so excessively worn or loose that directional stability of the vehicle is impaired. (c). Retaining or locking devices missing, insecure, worn or broken. (d). Dust covers/gaiter split, damaged/ displaced, missing or severely deteriorated. 5.3.5: Air Visual inspection. (a). System inoperable, vehicle x the sitting on bump stops.						
inoperative. Visual inspection withvehicle on a hoist. Visual inspection withvehicle on a hoist. (a) Excessive wear in swivel pin and/or bushes or at suspension joints or a component is insecure or worn. (b) A component is so excessively worn or loose that directional stability of the vehicle is impaired. (c) Retaining or locking devices missing, insecure, worn or broken. (d) Dust covers/gaiter split, damaged/ displaced, missing or severely deteriorated. 5.3.5: Air Visual inspection. (a) System inoperable, vehicle siting on bump stops.			system, insurrecent creatures to			
5.3.4: Suspensionjoints Visual inspection withvehicle (a). Excessive wear in swivel pin and/or bushes or at suspension joints or a component is insecure or worn. (b). A component is so excessively worn or loose that directional stability of the vehicle is impaired. (c). Retaining or locking devices missing, insecure, worn or broken. (d). Dust covers/gaiter split, damaged/ displaced, missing or severely deteriorated. 5.3.5: Air Visual inspection. (a). System inoperable, vehicle X			other vehicle parts; system			
on a hoist. and/or bushes or at suspension joints or a component is insecure or worn. (b). A component is so excessively worn or loose that directional stability of the vehicle is impaired. (c). Retaining or locking devices missing, insecure, worn or broken. (d). Dust covers/gaiter split, damaged/ displaced, missing or severely deteriorated. 5.3.5: Air Visual inspection. (a). System inoperable, vehicle x sitting on bump stops.			inoperative.			
joints or a component is insecure or worn. (b). A component is so excessively worn or loose that directional stability of the vehicle is impaired. (c). Retaining or locking devices missing, insecure, worn or broken. (d). Dust covers/gaiter split, damaged/ displaced, missing or severely deteriorated. 5.3.5: Air Visual inspection. (a). System inoperable, vehicle sitting on bump stops.	5.3.4: Suspensionjoints	Visual inspection withvehicle	(a). Excessive wear in swivel pin		X	
worn. (b). A component is so excessively worn or loose that directional stability of the vehicle is impaired. (c). Retaining or locking devices X missing, insecure, worn or broken. (d). Dust covers/gaiter split, X damaged/ displaced, missing or severely deteriorated. (a). System inoperable, vehicle X sitting on bump stops.		on a hoist.	and/or bushes or at suspension			
worn. (b). A component is so excessively worn or loose that directional stability of the vehicle is impaired. (c). Retaining or locking devices X missing, insecure, worn or broken. (d). Dust covers/gaiter split, X damaged/ displaced, missing or severely deteriorated. (a). System inoperable, vehicle X sitting on bump stops.						
(b). A component is so excessively worn or loose that directional stability of the vehicle is impaired. (c). Retaining or locking devices X missing, insecure, worn or broken. (d). Dust covers/gaiter split, damaged/ displaced, missing or severely deteriorated. Visual inspection. (a). System inoperable, vehicle sitting on bump stops.						
worn or loose that directional stability of the vehicle is impaired. (c). Retaining or locking devices X missing, insecure, worn or broken. (d). Dust covers/gaiter split, damaged/ displaced, missing or severely deteriorated. 5.3.5: Air Visual inspection. (a). System inoperable, vehicle X sitting on bump stops.			WOIII.			
stability of the vehicle is impaired. (c). Retaining or locking devices missing, insecure, worn or broken. (d). Dust covers/gaiter split, damaged/ displaced, missing or severely deteriorated. 7.3.5: Air Visual inspection. (a). System inoperable, vehicle sitting on bump stops.			(b). A component is so excessively			X
(c). Retaining or locking devices missing, insecure, worn or broken. (d). Dust covers/gaiter split, damaged/ displaced, missing or severely deteriorated. X Visual inspection. (a). System inoperable, vehicle X sitting on bump stops.			worn or loose that directional			
(c). Retaining or locking devices missing, insecure, worn or broken. (d). Dust covers/gaiter split, damaged/ displaced, missing or severely deteriorated. X Visual inspection. (a). System inoperable, vehicle X sitting on bump stops.			stability of the vehicle is impaired.			
missing, insecure, worn or broken. (d). Dust covers/gaiter split, damaged/ displaced, missing or severely deteriorated. 7.3.5: Air Visual inspection. (a). System inoperable, vehicle x sitting on bump stops.						
(d). Dust covers/gaiter split, damaged/ displaced, missing or severely deteriorated. 5.3.5: Air Visual inspection. (a). System inoperable, vehicle X sitting on bump stops.					X	
damaged/ displaced, missing or severely deteriorated. 5.3.5: Air Visual inspection. (a). System inoperable, vehicle x sitting on bump stops.			missing, insecure, worn or broken.			
severely deteriorated. 5.3.5: Air Visual inspection. (a). System inoperable, vehicle X sitting on bump stops.			(d). Dust covers/gaiter split,		X	
5.3.5: Air Visual inspection. (a). System inoperable, vehicle X sitting on bump stops.			damaged/ displaced, missing or			
sitting on bump stops.			severely deteriorated.			
sitting on bump stops.	5.3.5: Air	Visual inspection	(a) System inonerable vehicle			X
		. Isaai Inspection.				
	Suspension (Hydrolastic,		g on camp stops.			

hydrogas, hydro pneumatic	(b). Any component damaged,	X	
suspension & bonded	modified or deteriorated in a way		
suspensionunits)	that would adversely affect the		
	functioning of the system.		
	(c). Any component damaged,		X
	modified or deteriorated in a way		
	that functioning of the system is		
	seriously affected.		
	(d). Audible leak(s) is present in the	X	
	system.		
	(e). Linkage to levelling valve	X	
	defective.		
	(f). Suspension bellows giving	X	
	inadequate movement (risk of		
	wheel fouling).		
	(g). Pipe damaged to the extent it is	X	
	likely to fail.		
	(h). Valve(s) insecure or defective.	X	
	(i). Air bellows deteriorated or	X	
	damaged to such an extent that it is		
	likely to fail.		
	(j). Bonded suspension units:	X	
	Failure of rubber/metal attachment		
	has occurred.		

Item	Method	Reasons for refusal	Assessment of deficiencies		
			Minor	Major	Dangerous
		(k). Bonded suspension units:		X	
		Deterioration of suspension			
		medium has occurred.			
6. CHASSIS, CAB AND BOD	YWORK				
5.1: Chassis or frame and atta	chments				
6.1.1: Generalcondition	Visual inspection withvehicle	(a). Slight fracture or deformation of		X	1
	on a hoist.	any side or cross-member.			
		(b). Serious fracture or deformation			X
		of any side or cross-member.			
		(c). Chassis members are cracked,		X	
		insecure or pronounced			
		misalignment is present.			
		(d). Chassis members or cross		X	
		member/bracket weld is breaking			
		away.			
		(e). Insecurity of strengthening		X	
		plates or fastenings including rivets			
		or bolts (up to 50%).			
		(f). Majority of fastenings loose;			X
		broken or missing (50% or more)			
		insufficient strength of parts.			
		(g). The chassis/underbody is		X	
		considerably weakened by holes.			
		(h). Advanced corrosion or other		X	
		equivalent damage is present which			
		affects the rigidity of the assembly.			
		(i). Extensive corrosion that the			X
		chassis or frame is seriously			
		weakened (insufficient strength of			

1	1		T	1
		parts).		
		(j). Repairs or modifications ² are	X	
		obviously not in line with		
		manufacturer's recommendations.		
6.1.2: Exhaust pipes and	Visual inspection withvehicle	(a). Any exhaust component is	X	
9	1			
silencers	on a hoist.	insecurely mounted.		
		(b). Any exhaust component is so		X
		insecurely mounted that it is liable		
		to fall off.		
		to rail oir.		
		(c). Any exhaust component is	X	
		damaged, incorrectly fitted, missing,		
		or not functioning.		
		(d). Leaks present in exhaust	X	
		system.		
		(a) A might of fine is present because	X	
		(e). A risk of fire is present because	Α	
		of leaks or broken components in		
		exhaust assembly.		
		(f). Fumes entering passenger cabor	X	
		(1). Fumes entering passenger capor	^	
		passenger compartment.		
		(g). Excessive fumes entering cab		X
		or passenger compartment danger to		
		health of persons on board.		

Item	Method	Reasons for refusal	Assessment of deficiencies		
			Minor	Major	Dangerous
		(h). Obviously unsafe repair or		X	
		modification ² .			
6.1.3: Fuel tank and pipes	Visual inspection with vehicle	(a). A component is incorrectly or		X	
(including heatingfuel tank	on a hoist, use ofleak detecting	loosely mounted or damaged.			
and pipes)	devices inthe case of	(h) Adamad matic marantin faul		X	
	LPG/CNG/LNG	(b). Advanced rust is present in fuel		Λ	
		tank.			
	systems.	(c). Leaks in system are evident.		X	
		(d). Unsuitable fuel tank has been		X	
		fitted.			
		(e). LPG/CNG/LNG tank has been		X	
		fitted inside vehicle without being			
		in a sub compartment or without			
		having valves piped to the outside.			
		(f). LPG/CNG/LNG venting or		X	
		ducting pipes are damaged or			
		blocked.			
		(g). Sub-compartment is obviously		X	
		not gas-tight where valves are not			
		piped to the outside.			
		(h). Fuel tank is fitted to roof of		X	
		vehicle.			
		(i). Manual or solenoid valve is not		X	
		operating.			
		(j). Possibility exists of fuel lines		X	
		being crushed, chafed, ruptured or			
		subject to excessive vibration.			
		(k). No fuel cap, or fuel cap seal is		X	
		damaged or missing.			

(l). Fuel cut-off (if required) not	X	
operating correctly.		
7		
(m). i. Fire risk due to leaking fuel.		X
(m). ii. Fire risk due to fuel tank or		X
exhaust not properly shielded.		
(m). iii. Fire risk due to engine		X
compartment condition.		
(m). iv. Fire risk due to insecure		X
tank or pipes		
(n). i. Throttle control: is sticking,	X	
	Λ	
binding or excessivelyworn.		
(n). ii. Throttle control: a link pin,	X	
retaining device or safety device is		
missing.		
(n). iii. Throttle control: mounting	X	
	A	
bracket or panel iscracked or		
fractured.		

Item	Method	Reasons for refusal	Assessment of deficiencies		
			Minor	Major	Dangerous
		(n). iv. Throttle control: excess fuel		X	
		device gives off excessive smoke if			
		operated from within the passenger			
		compartment after the engine has			
		been started.			
		v. Throttle control: engine stop		X	
		control (on diesel vehicles) is not			
		working or is missing.			
		(o). Air filter assembly is insecure,		X	
		missing, or incomplete.			
		(p). LPG/CNG/LNG or hydrogen			X
		system not in accordance with			
		requirements1; any part of the			
		system defective.			
6.1.4: Bumpersand bull bars	Visual inspection.	(a). A bumper/bull bar is		X	
		loose/damaged or likely to cause			
		injury when grazed or contacted.			
		(b). A bumper/bull bar is so			X
		insecurely mounted that it is likely			
		to fall off (functionality heavily			
		affected).			
		(c). Body strip is insecure.		X	
		(d). Device obviously not in		X	
		compliance with the requirements ¹ .			
6.1.5. Spare wheelcarrier (if	Visual inspection.	(a). Carrier not in proper condition.	X		
fitted)		(b). Spare wheel carrier is crackedor		X	
		insecurely mounted.			
		(c). Spare wheel (where present) is		X	
		insecurely held in its place.			
		(c). Spare wheel (where present) is		X	

		(d). Spare wheel or carrier is so		X
		insecurely mounted that there is a		
		very serious risk of it becoming		
		detached.		
6.1.6. Mechanical coupling and	Visual inspection for wear and	(a). Cracks are present in the main	X	
towing device	correct operation with special	parts of the coupling.		
	attention to any safety device	(b). Ball or pin is worn, deformedor	X	
	fitted and/or useof measuring gauge.	damaged.		
		(c). Ball or pin is deformed,		X
		damaged or worn beyond limit		
		(e.g., 3mm wear on 50mm ball).		
		(d). Fastening bolts or securing	X	
		devices are loose or missing.		
		(e). Any attachment loose with a		X
		very serious risk of becoming		
		detached.		
		(f). Safety device/lock or blocking	X	
		device is missing or not operating		
		correctly.		
		(g). Coupling indicator not working	X	
		(e.g., warning light).		

Item	Method	Reasons for refusal	Assessment of deficiencies		
			Minor	Major	Dangerous
		(h). Registration plate not readable		X	
		(when not in use).			
		(i). Any obviously unsafe repair or		X	
		$modification^2$.			
		(j). Coupling too weak.		X	
5.1.7:	Visual inspection.	(a). Loose or missing propeller shaft		X	
Transmission		or half shaft securing bolts or nuts.			
ransmission		(b). Propeller shaft or half shaft			X
		securing bolts or nuts so loose or			
		missing that detachment is likely.			
		(c). Clutch pedal anti-slip provision		X	
		is missing, loose, or worn to the			
		extent that it is no longer effective.			
		(d). Excessive wear at universal		X	
		joints/coupling or transmission			
		chains/belts.			
		(e). CV/Universal joint(s) or			X
		coupling so excessively worn that			
		there is a serious risk of looseningor			
		becoming detached.			
		(f). Driveline component is liable to		X	
		lock up or break away.			
		(g). Bearing/bearing housing/		X	
		housing mounting is askew,			
		damaged, or worn.			
		(h). Bearing/bearing housing/			X
		housing mounting is askew,			
		damaged, or worn that there is a very serious risk of loosening or			
		very serious risk of foosening of			

1		I		
	becoming detached.			
	(i). Lock tab is missing.		X	
	(1). Lock tab is missing.		A	
	(j). CV/ universal joint(s) coupling		X	
	grease boot(s) is missing, torn or			
	insecure.			
	insecure.			
	(k). Excessive oil leak in engine,		X	
	gearbox, or axle.			
	(l). Propeller shaft or half shaft is		X	
			A	
	damaged or bent.			
	(m). Drive shaft/ bearing housing		X	
	obviously worn/fractured or			
	insecure.			
	(n). Drive shaft/ bearing housing so			X
	worn fractured or insecure that			
	worn fractured of fisecure that			
	there is a very serious risk of			
	loosening or becoming detached			
	(o). Clutch slips or drags, linkage		X	
	(o). Clutch slips of drags, linkage		Λ	
	defective or leaking that driving is			
	impaired.			
	(p). Gear shift linkage including		X	
	NP). Com omit minage merading		23	
	1 1 1 1 1 1			
	gear lever worn or loose thatdriving			
	is impaired.			
I		1	Ī	

Item	Method	Reasons for refusal	Assessment o		
			Minor	Major	Dangerous
		(q). Dust cover deteriorated.	X		
		(r). Dust cover missing or severely		X	
		deteriorated.			
		(s). Any obviously unsafe repair or		X	
		illegal modification ² to a			
		powertrain/drivetrain component.			
6.1.8.	Visual inspection not	(a). Mountings loose, worn,		X	
Engine/gearboxmountings	necessarily on a hoist.	damaged or broken.			
		(b). Mounting so deteriorated			X
		damaged or loose that detachmentis			
		likely.			
6.2: Cab and bodywork	·I				
6.2.1: General condition	Visual inspection.	(a). Loose or damaged panel or part		X	
(cab/van/body)		likely to cause injury.			
	Primary structural components	(b). Loose or damaged panel or part			X
	are setdown in Figure 4.	that it is likely to fall off.			
		(c). Primary structural components		X	
	Secondary structural	broken, cracked, insecure, damaged, or rusted to an advanced			
	components are set down in				
	Figure 5.	stage.			
		(d). Primary structural components broken, cracked, insecure,			X
		damaged, or rusted to an advanced			
		stage that failure is imminent or			
		stability impaired.			
		(e). Secondary structural		X	
		components missing, insecure,			
		rusted or damaged to such an extent			

		as to leave sharp edges.		
		(f). Body not sitting squarely due to	X	
		distortion.		
		(g). Bonnet or boot catches.	X	
		(i) Defective.		
		(g). Bonnet or boot catches.		X
		(0)		
		(ii) Bonnet catch defective, and		
		safety catch missing.		
		(h). Bodywork so deteriorated or		X
		damaged that engine or exhaust		
		fumes are entering the cab. Danger		
		to health of persons on board.		
		(i). Obviously unsafe repair or	X	
		modification ² .		
		(j). Insufficient clearance to rotating		X
		or moving parts and road.		
6.2.2. Mounting	Visual inspection on ahoist.	(a). Body insecure.	X	
		(I) D. I		37
		(b). Body so insecure that stabilityis		X
		affected.		

Item	Method	Reasons for refusal	Assessment o	of deficiencies	
			Minor	Major	Dangerous
		(c). Body obviously not located		X	
		squarely on chassis.			
		(d). Insecure or missing fixing of		X	
		body/cab to chassis or cross-			
		members.			
		e). Insecure or missing fixing of			X
		body/cab to chassis or cross-			
		members to such an extent that			
		detachment is likely.			
		(f). Advanced corrosion on cross or		X	
		longitudinal members in such			
		condition that the integrity of the			
		body is affected.			
		(g). Extensive corrosion on cross or			X
		longitudinal members in such			
		condition that the integrity of the			
		body is seriously affected.			
6.2.3: Doors anddoor catches	Visual inspection.	(a). A door is likely to open			X
		inadvertently or one that will not			
1		remain closed (turning doors).			
		(b). A door is missing, cannot be		X	
		opened, or shut normally			
		/excessively worn hinges.			
		(c). A sliding door likely to open		X	
		inadvertently or one that will not			
		remain closed.			
		(d). Door, hinges, catches or pillar		X	
		deteriorated/missing/ not			
		functioning or loose.			

İ	1	<u> </u>	1	T	
		(e). Runners, tracks, or an actuating		X	
		mechanism on a sliding door is so			
		defective that the door does not			
		open or close properly.			
		(f). Any safety device is notworking		X	
		or is defective.			
6.2.4. Floor	Visual inspection on ahoist.	(a). Floor insecure or badly		X	
		deteriorated.			
		(b). Floor insecure or badly			X
		deteriorated that the stability of			
		driver's seat is affected.			
6.2.5: Driver's seat	Visual inspection.	(a). Loose on runners or insecurely			X
		mounted that the stability is			
		affected.			
		(b). Collapsed or framework		X	
		damaged.			
		(c). Driver's seat so damaged that		X	
		driver's support is impaired or			
		interior foam is protruding beyond			
		the seat trim.			
		(d). Driver's seat adjustment		X	
		mechanism not functioning			
		correctly.			
		(e). Seat moving or backrest not			X
		fixable.			
6.2.6. Other seats	Visual inspection.	(a). Seats in defective condition or	X		
		insecure (secondary parts).			
L	J	<u> </u>	l	1	

Item	Method	Method Reasons for refusal		Assessment of deficiencies			
			Minor	Major	Dangerous		
		(b). Seats in defective condition or		X			
		insecure (main parts).					
		(c). Seats not fitted in accordance	X				
		with requirements ¹ .					
		(d). Permitted number of seats		X			
		exceeded; positioning not in					
		compliance with approval.					
5.2.7: Drivingcontrols	Visual inspection andby	(a). Any control necessary for the		X			
	operation.	safe operation of the vehicle not					
		functioning correctly.					
		(b). Any control necessary for the			X		
		safe operation of the vehicle not					
		functioning correctly such that safe					
		operation is affected.					
		(c). Adaptations for disabled drivers		X			
		i. Any adaptation is worn, insecure,					
		sticking, fouling or likely to fail.					
		(c). Adaptations for disabled drivers		X			
		ii. A servo or electrical device is					
		defective.					
		(c). Adaptations for disabled drivers		X			
		iii. Wiring is insecure, insulation is					
		damaged or is likely to short circuit					
		or fail.					
7. OTHER EQUIPMENT: SA	 AFETY RESTRAINTS, LOCI	KS, HORN, SPEEDOMETER, ESC.					
7.1: Safety-belts/buckles and	d restraint systems						
7.1.1: Security of safety-bel	ts/ Visual inspection.	(a). Any belt mounting/anchorage is		X			

buckles mounting		loose or unsatisfactory, e.g.,		
		incorrect bolts fitted.		
		(b). Any belt mounting is obviously	X	
		unsafely repaired or modified ² .		
		(c). Any load bearing member of		X
		the vehicle structure or panelling		
		within 30 cm of a safety belt		
		anchorage point is cracked,		
		corroded or is in otherwise		
		weakened condition that stability is		
		affected. This applies to the seat		
		mounting if the belt is anchored to		
		the seat.		
7.1.2. Condition ofsafety-	Visual inspection andby	(a). For vehicles registered between	X	
	operation.	1 June 1971 and 31 December 1991	A .	
beits buckles	operation.	(inclusive of those dates), a lap and		
		diagonal type safety belt is not		
		provided for the driver and outer		
		front seat.		
		(b). For vehicles registered on or	X	
		after 1 January 1992: a lap and		
		diagonal type belt is not provided		
		for all outer forward-facing seats.		
		(c). For vehicles registered on or	X	
		after the 1 January 1992, a lap and		
		diagonal or lap type safety belt is		
		not provided for all other forward-		
		facing seats.		

Item	Method	Reasons for refusal	Assessment o	f deficiencies	
			Minor	Major	Dangerous
		(d). Any cut, sign of overstretching,		X	
		badly frayed or obviously unsafely			
		repaired or modified safety belt.			
		(e). Safety-belt not in accordance		X	
		with the requirements ¹ .			
		(f). Safety-belt/buckle, including		X	
		any for a child seat attached to the			
		vehicle, is not operating properly or			
		is damaged.			
		(g). Safety-belt retractor, including		X	
		any for a child seat attached to the			
		vehicle, is not operating properly or			
		is damaged.			
7.1.3. Safety beltload limiter	Visual inspection, and/or using	(a). Load limiter obviously missing		X	
	electronicinterface.	or not suitable with the vehicle.			
		(b). System indicates failure via the			X
		electronic vehicle interface.			
7.1.4. Safety beltPre-tensioners	Visual inspection, and/or using	(a). Pre-tensioner obviously missing		X	
	electronicinterface.	or not suitable with the vehicle.			
		(b). System indicates failure via the			X
		electronic vehicle interface.			
7.1.5: Airbag(s)	Visual inspection, and/or using	(a). Airbags obviously missing or		X	
	electronicinterface.	not suitable with the vehicle.			
		(b). System indicates failure via the			X
		electronic vehicle interface.			
		(c). Airbag obviously non-		X	
		operative.			
		(d). Malfunction indicator light		X	
		(MIL) not working, not going			
		through the correct sequence or			

		indicates any kind of failure of the			
		system.			
7.1.6. SRS Systems	Visual inspection of MIL,	(a). Malfunction indicator light		X	
	and/or using electronic	(MIL) not working, not going			
	interface.	through the correct sequence or			
		indicates any kind of failure of the			
		system.			
		(b). System indicates failure via the			X
		electronic vehicle interface.			
7.3 Locks and anti-theft device	Visual inspection andby	(a). Device not functioning to	X		
	operation.	prevent vehicle being driven.			
		(b). Steering lock, where fitted as			X
		original equipment by			
		manufacturer, has excessive wear or			
		is subject to jamming of the			
		lock/barrel/key mechanism.			
7.7: Horn (audiblewarning	Visual inspection andby	(a). Not working correctly.	X		
device)	operation.				
		(b). Not working at all or is not		X	
		fitted.			
	Ì			I .	

Item	Method	Reasons for refusal	Assessment of deficiencies		
			Minor	Major	Dangerous
		(c). Control insecure or horn		X	
		insecurely mounted.			
		(d). Emitted sound likely to be		X	
		confused with official sirens.			
		(e). Not in accordance with the	X		
		requirements ¹ .			
7.8: Speedometer	Visual inspection or by	(a). Speedometer cannot be seen		X	
	operation during road test or by				
1	electronic means.	from the driver 5 seat.			
	electronic means.	(b). Speedometer is missing.		X	
		(c). Speedometer is not working	X		
		correctly.			
		(d). Speedometer is not working at		X	
		all.			
		(e). Illumination of speedometer not		X	
		working or defective.			
		(f). Not in accordance with the	X		
		requirements ¹ .			
7.12 Electronic Stability	Visual inspection, and/or using	(a). Wheel speed sensors missing or		X	
Control(ESC) if	electronicinterface.	damaged.			
fitted/required		(b). Wiring damaged.		X	
		(c). Other components missing or		X	
		damaged.			
		(d). Switch damaged or not		X	
		functioning correctly.			
		(e). Malfunction indicator light		X	
		(MIL) not working, not going			
		through the correct sequence or			
		indicates any kind of failure of the			
		system			

		(f). System indicates failure via the		X	
		electronic vehicle interface.			
8. NUISANCE			I		
8.1 Noise					
8.1.1. Noise suppression system	Subjective evaluation (unless	(a). Vehicle exhaust noise has		X	
	the inspector considers that the				
	noiselevel may be borderline,	reached or exceeded a specified			
	in which case a measurement of	level of 99dB.			
	noise emitted by stationary	(b). Any part of the noise		X	
	vehicle usinga sound level	suppression system (including			
	meter	silencer and exhaust pipe) is loose,			
		damaged, incorrectly fitted, missing			
	may be conducted)	or obviously modified ² in a way			
		that would adversely affect the			
		noise levels.			

Item	Method	Reasons for refusal	Assessment of deficiencies		
			Minor	Major	Dangerous
8.2 Exhaust emissions					
8.2.1 Positive ignition engine	emissions				
8.2.1.1: Exhaust emissions	Visual inspection.	(a). The emission control system		X	
controlequipment		fitted by the manufacturer is absent,			
		modified or obviously defective.			
		(b). Exhaust system incomplete,		X	
		bypassed, incorrectly assembled, or			
		obviously unsafely repaired or			
		modified.			
		(c). The emission control system is		X	
		leaking, incomplete or incorrectly			
		assembled, which would affect			
		emission measurements.			
		(d). Idle speed is outside vehicle		X	
		manufacturer's recommendations.			
8.2.1.2: Gaseousemissions	For vehicles up to the emission	n(a). Engine oil level too high or too		X	
	classes Euro5 ⁵ and Euro V ⁵ .	low, coolant level too low or the			
	Tailpipe testing shall be the	oil/engine warning light remains on			
	default methodof exhaust	with the engine running.			
	emission assessment.	(b). Obvious engine defects.		X	
	On the basis of an assessment	(6). Sovious engine defects.		A	
	of equivalence, and by taking	(c). Engine idle speed is incorrect.		X	

approvallegislation, the use of result of the test on carbon OBD in accordance with the monoxide emissions is not in accordance with the standard for	
accordance with the standard for	
manufacturer's recommendations and other requirements¹ is acceptable for vehiclesof class Euro 5⁵, Euro V⁵, Euro 6⁶ and Euro VI⁶. Measurements not applicable for two-stroke engines. (i). Carbon monoxide: in the case of vehicles first registered: Before 1 October 1986, the carbon monoxide content is more than 4.5% at idling speed. X (ii). Carbon monoxide: in the case of vehicles first registered between 1 October 1986 and 31 December 1993 (inclusive of both dates), the carbon monoxide content is more than 3.5% at idling speed.	

Item	Method	Reasons for refusal	Assessmen	nt of deficiencies	5
			Minor	Major	Dangerous
		(iii). Carbon monoxide: in the case		X	
		of vehicles first registered on or			
		after 1 January 1994, the carbon			
		monoxide content is more than			
		0.5% at idling speed.			
		(iv). Carbon monoxide: in the case			
		of vehicles first registered on or			
		after 1 January 1994, the carbon			
		monoxide content is more than		X	
		0.3% at either an engine speed of			
		2,500 RPM or at a speed specified			
		by the vehicle manufacturer.			
		(v). Carbon monoxide: in the case			
		of vehicles first registered after 1			
		July 2002, the carbon monoxide			
		content of the exhaust gases is more			
		than 0.3% by volume at idle speed.			
		(vi). Carbon monoxide: in the case		X	
		of vehicles first registered after 1			
		July 2002, the carbon monoxide			
		content of the exhaust gases is more			
		than 0.2% by volume at either an			
		engine speed of 2,500 RPM or at a			
		speed specified by the vehicle			
		manufacturer.			
				X	
				A	
		L	1	_ I	L

į			,		
	(e). H	Hydrocarbon			
	(i). H	Hydrocarbon (HC): the result of			
	the te	est on hydrocarbon emissions is			
	not ir	n accordance with the standard		X	
	for h	ydrocarbon emissions as			
	speci	ified by the manufacturer of the			
	vehic	cle.			
	(ii). I	Hydrocarbon (HC): in the case			
	of ve	ehicles first registered before 1			
	Octol	ber 1986, the hydrocarbon			
	conte	ent is more than 1,000ppm at		X	
	idling	g speed.			
		Hydrocarbon (HC): in the case			
		ehicles first registered between			
	1 Oct	tober 1986 and 31 December			
	1993	3 (inclusive of both dates), the			
	hydro	ocarbon content is more than			
	750pj	opm at idling speed.			
				X	
	Gv)	Hydrocarbon (HC): in the case			
		chicles first registered on or			
		1 January 1994, the			
		ocarbon content is more than			
		oppm at either 2,500 RPM or at			
		peed specified by the vehicle			
	manu	ufacturer.			
				v	
				X	

Item	Method	Reasons for refusal	Assessment o	f deficiencies	
			Minor	Major	Dangerous
		(f). Lambda: In the case of vehicles		X	
		first registered on or after 1 January			
		1994, the lambda value at either			
		2,500 RPM or at the speed specified	L		
		by the manufacturer is not 1+/- 0.03			
		or is not within the vehicle			
		manufacturer's recommendation.			
		(g). OBD indicating significant		X	
		malfunction.			
8.2.2: Compression ignition er	ngine emissions				
8.2.2.1: Exhaust emission	Viewel inco	(a) The emission and 1	1 1	X	
	Visual inspection.	(a). The emission control system		Α	
control equipment (diesel)		fitted by the manufacturer is absent,			
		incomplete, incorrectly assembled			
		or obviously defective.			
		(b). Leaks which would affect		X	
		emission measurements.			
		(c). Excess exhaust smoke likely to		X	
		affect other road users.			
8.2.2.2: Opacity Vehicles	For vehicles up to the emission	(a). Engine oil level too high or too		X	
registeredor put into service	classes Euro5 ⁵ and Euro V ⁵ .	low, coolant level too low, or			
before 1 January	Tailpipe testing shall be the	oil/engine warning light remains on			
1980 are exemptedfrom this	default methodof exhaust gas	with the engine running.			
requirement (diesel)	opacityassessment.	(b). Obvious engine defects.		X	
		(c). Engine idle speed is incorrect.		X	
	Exhaust gas opacity to be				
	measured during free	(d). For vehicles first registered		X	
	acceleration (no load fromidle	between 1 January 1980 and 1 July			
	up to cut-off speed) with gear	2008 (inclusive of both dates), the			
	lever in neutral and clutch	average smoke meter reading is			
	engaged.	higher than 2.5 m ⁻¹ in the case of			
		naturally aspirated compression			
		ignition engines, or the average			

	smoke meter reading is higher than		
On the basis of an assessment	3.0 m ⁻¹ in the case of turbo charged		
of equivalence, the use of OBD	compression ignition engines.		
in accordance with the			
manufacturer's			
recommendations and other	(e). The result of the test on exhaust	X	
requirements is acceptable for	smoke emission is not in		
vehicles of class Euro 5 ⁵ , Euro	accordance with the standard for		
V^5 , Euro 6^6 and Euro VI^6 .	exhaust smoke emission as		
	specified by the manufacturer of the		
	vehicle (recorded on the		
Vehicle preconditioning:	manufacturer's plate on thevehicle).		
Vehicles may be tested	(f). Smoke meter readings are;		
without preconditioning,			
although for safety reasons			
checks should be made that the	(i). For vehicles first registered after		
engineis warm and in a	1st July 2008: the average smoke		
satisfactory mechanical	meter reading is higher than 1.5 m ⁻¹ .	X	
condition.			
2. Preconditionrequirements:			
	(ii). For vehicles first registeredafter		
	1st September 2015 ⁴ : the average		
	smoke meter reading ishigher than		
	0.7 m ⁻¹ for vehicles		
	fitted with Euro 6 engine.		
		X	

Item	Method	Reasons for refusal	Assessment (of deficiencies	
			Minor	Major	Dangerous
		(g). The maximum attainable		X	
		engine speed is less than 90% of the			
		maximum speed specified by the			
	measured by a probe inthe oil	manufacturer of the vehicle.			
	level dipstick tube to be at least				
	80°C, or normal operating				
	temperature if lower, or the				
	engine block temperature				
	measured by the level of				
	infrared radiation to be at least				
	an equivalent temperature.If,				
	owing to the vehicle				
	configuration, this				
	measurement is impractical, the				
	establishment of the engine's				
	normal operating temperature				
	may be made by other means,				
	for example by the operation of				
	the engine cooling fan.				
	(ii) Exhaust system shall be				
	purged by at least three free				
	acceleration cycles orby an				
	equivalent method.				
	Test procedure:				
	With the engine at normal				
	operating temperature, raise the				
	engine speed slowly tohalf the				
	engine				
	manufacturer's recommended				
	governed speed whichever is				
	less andhold for 20 seconds				
	in order to purge the exhaust				
	system. If the engine emits any				
	unusual noises the test should				
	be abandoned. Slowly raise the				
	enginespeed to its maximum				
					1

		T	
rpm and note if the governor			
operates within the vehicle			
manufacturer's recommended			
rpm setting. If not the test			
should be discontinued.Do not			
hold the engine at maximum			
rpm for any length of time.			
Connect the dieselsmoke			
meter to the			
vehicle following the			

Item	Method	Reasons for refusal	Assessment (of deficiencies	
			Minor	Major	Dangerous
	manufacturer's instructions. Depress the accelerator pedal firmly from the idling position				
	to the maximum fuel delivery position following the prompts of the smoke meter.				
8.4. Other items related to the	environment	I			
8.4.1. Fluid leaks		(a). Any excessive fluid leak, other than water, likely to harm the environment or to pose a safety risk		X	
		to other road users.			
		(b). Steady formation of drops that constitutes a very serious risk.			X

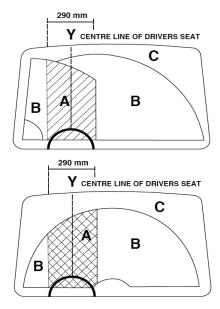
NOTES:

- 1 'Requirements' are laid down by type-approval at the date of approval, first registration or first entry into service as well as by retrofitting obligations or by national legislation in the country of registration. These reasons for failure apply only when compliance with requirements has been checked.
- 2 Unsafe modification means a modification that adversely affects the road safety of the vehicle or has a disproportionately adverse effect on the environment, or the modification or repair is not presented with a suitable modification report.
- 3 In a vehicle registered on or after 1 January 1986, windscreen is not marked with approved Standard Mark or equivalent: Australia AS/NZS 2080 AS/NZS 2080T; Canada CMVSS 205 (C2); India IS2553 (PART 2) 1992 (Note 11); China CCC; Japan 11-4- 21 (Window glass) JISR 3211; South Africa SABS 1191 / SABS 1193; UK BS AU I78 / BS 85 7-2 / BS5282; USA FMVSS 205 (U); ANSI/SAE.
- Z26.1-1996 (Section 7); Germany A three-period sine wave followed by the letter D.; Glazing marked Birkholz, Seitz, Roxite, Para Press or Bonoplex.; Glazing marked PMMA (polymethylmethylacrylate) or PC (polycarbonate); Europe e-mark to Directive 92/22/EEC; E mark to UNECE Regulation No. 43 with one of the following annotations II, II/P, III, IV.
- 4 Individual vehicles already built and dispatched from, the manufacturer

before 1st June 2015 could be sold until 1st September 2016 (if the manufacturer received a derogation).

- 5 Type-approved in accordance with Directive 70/220/EEC, Annex I, Table 1 (Euro 5) to Regulation (EC) No 715/2007, Directive 88/77/EEC and Directive 2005/55/EC.
- 6 Type-approved in accordance with the Regulation (EC) No 715/2007, Table 2, Annex I (Euro 6). Type approved in accordance with Regulation (EC) No 595/2009 (Euro VI).

3.2. Condition of Glass



ACCEPTABLE LIMITS

- ZONE A; Damage that can be contained within a 10mm diameter circle (maximum of two defects provided they are more than 100mm apart).
- ZONE B; Damage that can be contained within a 20mm diameter circle or hairline cracks up to 30mm long (maximum of two defects provided they are more than 100mm apart).
- ZONE C; Damage is acceptable other than where it affects view to the front or damage which exposes the inner layer of a laminated screen, renders the screen insecure or interferes with any ADAS sensor/camera.

Figure 1: Condition of glass and acceptable limits

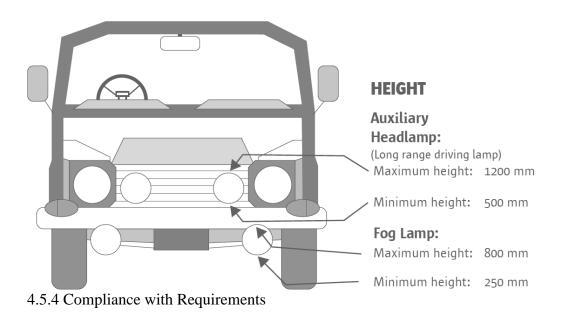


Figure 2: Height requirements for auxiliary headlamp and fog lamp.

5.2.3. Tyres

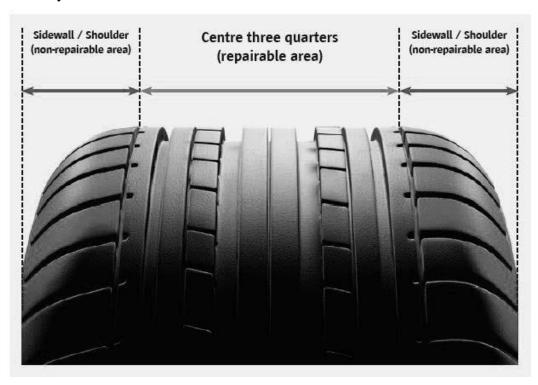
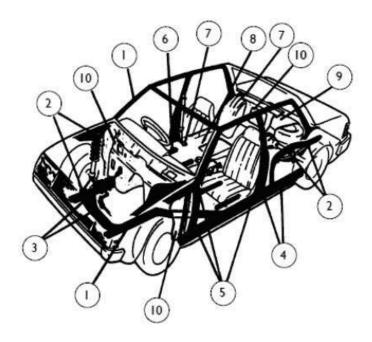


Figure 3: Repairable/non-repairable tyre areas.

6.2.1: General condition (cab/van/body)



- Main structural members such as subframes and chassis rails.
- 2. Suspension mountings and parts.
- 3. Steering component mounting points.
- 4. Door sills and pillars.
- 5. Door hinges and latch mounting points.
- 6. Seat anchorage points.
- 7. Seat belt anchorage points.
- 8. All floor panels.
- 9. Boot floor.
- 10. Bulkheads.

Figure 4: Primary Structural Components.

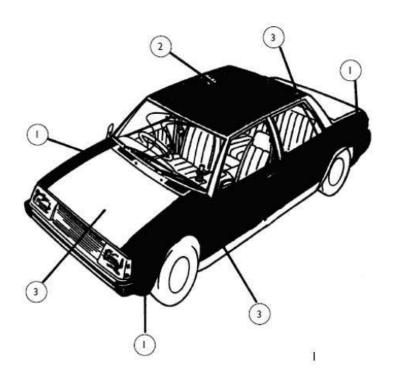


Figure 5: Secondary structural components.

- Wings or bumpers.
- 2. Roof.
- Bootlid, bonnet and doors (areas within 100 mm of mounting and locking points are primary structures and must be free of advanced or extensive rust).

Items to be tested and reasons for an advisory pass

(1)	(2)
Item	Reason for advisory pass
0.2 VIN (Chassis Number)	(a)Advisory Pass applies where the VIN on the vehicle registration certificate does not exactly match the VIN indeliblymarked on the vehicle chassis (but the last six digits of the VINon the vehicle registration certificate and marked on the chassismatch).
1.1.13. Brake linings and pads	(a)Advisory Pass applies where the brake pads/ linings are closeto minimum wear mark.
1.1.16. Brake actuators (including spring brakes / callipers / hydraulic cylinders)	(a)Advisory Pass applies in the case of a dust cover damaged on brake actuator.
1.6. Anti-lock braking system (ABS)	(a)Advisory Pass applies where an error code is detected that isnot a reason for failure.
1.7. Electronic brake system (EBS)	(a)Advisory Pass applies where an error code is detected that isnot a reason for failure.
2.1.1. Steering gear condition (rack and pinion, steering box)	(a)Advisory Pass applies to a slight oil weep from the steering(rack or box).
4.1.1. Headlamps	(a)Advisory Pass applies where there is a defective light source(multiple light sources or in the case of LED up to 50% not functioning).
4.2.1. Front and rear position lamps	(a)Advisory Pass applies where there is a defective light source(multiple light sources or in the case of LED up to 50% not functioning).
4.3.1. Stop lamps	(a)Advisory Pass applies where there is a defective light source(multiple light sources or in the case of LED up to 50% not functioning).
4.4.1. Direction indicator and hazard warning lamps	(a)Advisory Pass applies where there is a defective light source(multiple light sources or in the case of LED up to 50% not functioning).
4.5.1. Front and rear fog lamps	(a)Advisory Pass applies where there is a defective light source(multiple

	light sources or in the case of LED up to 50% not functioning).
4.7.1. Rear registration plate lamp	(a)Advisory Pass applies where there is a defective light source(multiple
	light sources or in the case of LED up to 50% not functioning).
5.2.3. Tyres	(a) Advisory Pass applies where the tyre pressure monitoring system
	(TPMS) is malfunctioning in a vehicle first registeredbefore 1 January 2015.
	(b) Advisory Pass applies where the date of manufacture is obvious on the
	tyre, a tyre is older than six years. (c)Advisory Pass applies where tyre tread
	depth is less than 3mm (but more than 1.6mm).
7.11 Odometer	(a) Advisory Pass applies where the current odometer reading islower than
	the previous recorded reading.
	(b) Advisory Pass applies where the OBD mileage reading doesnot match
	the odometer reading.

,,



GIVEN under my Official Seal, 17 June, 2021.

EAMON RYAN, Minister for Transport.

EXPLANATORY NOTE

(This note is not part of the Instrument and does not purport to be a legal interpretation.)

These Regulations provide for the further transposition of Directive 2014/45/EU on periodic roadworthiness testing.

The Regulations provide in particular for the following:

- (a) the introduction of On-Board Diagnostic (OBD) testing at NCT for the inspection of specific items, as permitted by Directive 2014/45/EU, from 21 June 2021;
- (b) an update to Schedules 2 and 3 to provide for the introduction of OBD test items and for the reporting of OBD information;

1 OJ No. L 127, 29.4.2014, p. 51.

BAILE ÁTHA CLIATH ARNA FHOILSIÚ AG OIFIG AN tSOLÁTHAIR Le ceannach díreach ó FOILSEACHÁIN RIALTAIS, 52 FAICHE STIABHNA, BAILE ÁTHA CLIATH 2, D02 DR67.

Teil: 076 110 6834 r-phost: publications@opw.ie

DUBLIN
PUBLISHED BY THE STATIONERY OFFICE
To be purchased from
GOVERNMENT PUBLICATIONS,
52 ST. STEPHEN'S GREEN, DUBLIN 2,
D02 DR67.

Tel: 076 110 6834 E-mail: publications@opw.ie



€ 35.00

(RSD-41) 75. 6/21. Propylon.